
## **VURSA SERIES SHOWER STALL**



## 60-INCH MODEL

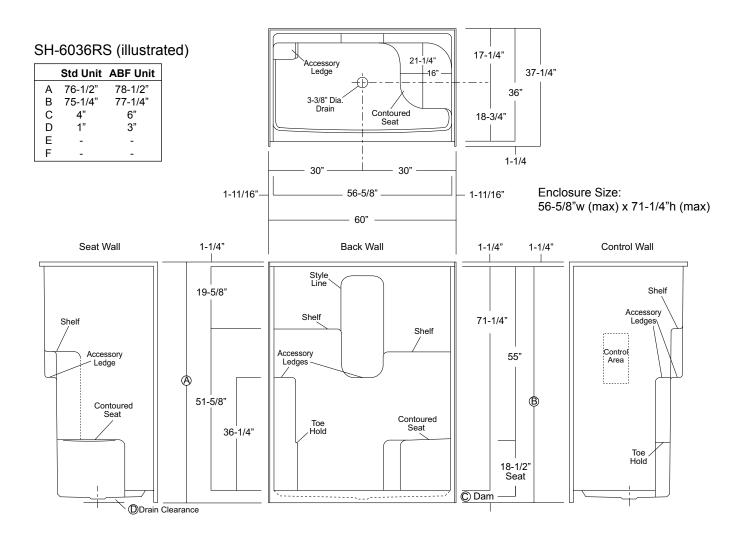
# SH-6036 (single seat)

Rough-In Dimensions	60" wide x 37-1/4" deep x 76-1/2" high (w/ 4-inch dam)
Finished Dimensions	60" wide x 36" deep x 75-1/4" high (w/ 4-inch dam)
Unit Features	<ul> <li>One - Piece Fiberglass Composite Construction</li> <li>Sanitary Grade Polyester Gelcoat Surface</li> <li>3-3/8" Dia. Center Drain (see following pages)</li> </ul>
	<ul> <li>Elevated Corner Accessory Tower</li> <li>Generous, Multi-Level Back Wall Shelving</li> <li>Single, Ergonomic Seat</li> <li>Ergonomic Corner Foot Rest For Shaving</li> </ul>
Home Innovation  LAB CERTIFIED™	<ul> <li>Flat Wall Design To Accommodate Grab Bar Applications</li> <li>Center, Lower Accessory Shelf</li> <li>Low Profile Dam (standard)</li> <li>Textured Floor Pattern</li> <li>Balsa Wood Core Floor Structure</li> </ul>
Special Notes	<ul> <li>Optional ABF Model (provides 3 Inches of drain clearance)</li> <li>Factory Applied Reinforcement Packages Available</li> <li>Factory Applied Bar Packages Available</li> </ul>

## **VURSA SERIES SHOWER STALL**

Order No.: SH-6036RS (RH seat / 4" dam) SH-6036LS (LH seat / 4" dam) SH-6036RS ABF (RH seat / 6" dam) SH-6036LS ABF (LH seat / 6" dam)

60" x 36", one-piece gelcoated fiberglass shower stall with a single right hand or left hand contoured corner seat, 4" low profile dam (1" drain clearance), multi-level shelves, corner accessory ledge, wall surround, and center drain.

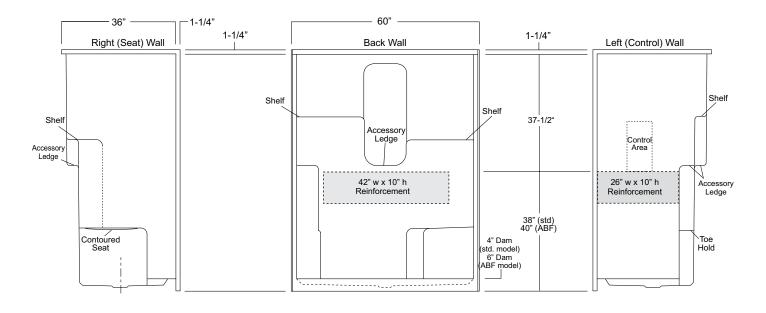




#### Package Order No.: FH (Fair Housing wall reinforcement)



Package Includes: Factory applied, HUD-FHA compliant (Fair Housing), structurally reinforced wall areas (as shown) for the independent field application of bars.

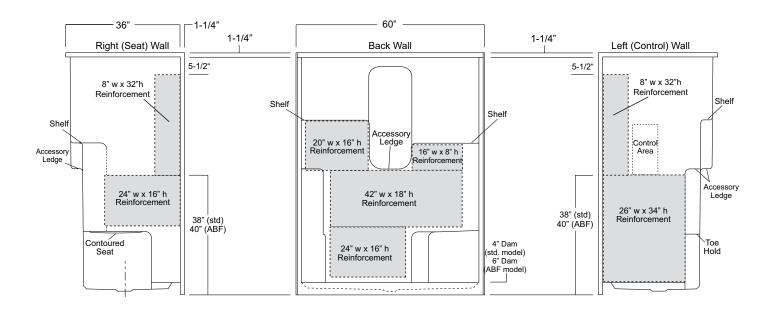


### Package Order No.: 3SM (3-side, mid-level wall reinforcement)



Package Includes: Factory applied, 3-side, mid-level, structurally reinforced wall areas (as shown), exceeding 'Fair Housing' (HUD/FHA) requirements.

NOTE: Factory installed component packages available with listed reinforcement.





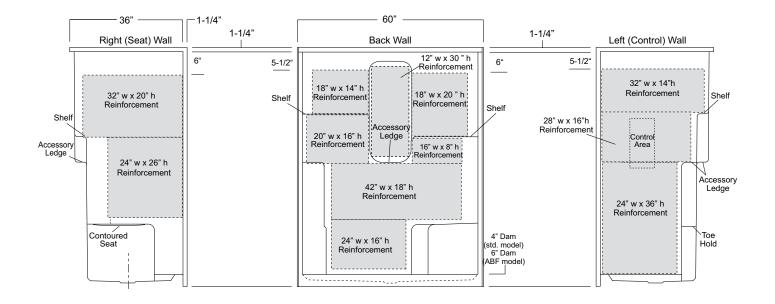
Package Order No.: 3SF (3-side, full-wall reinforcement)



ActivLife

Package Includes: Factory applied, 3-side, full-wrap, structurally reinforced wall areas (as shown), exceeding 'Fair Housing' (HUD/FHA) requirements, for the independent field application of bars.

NOTE: Factory installed component packages available with listed reinforcement.



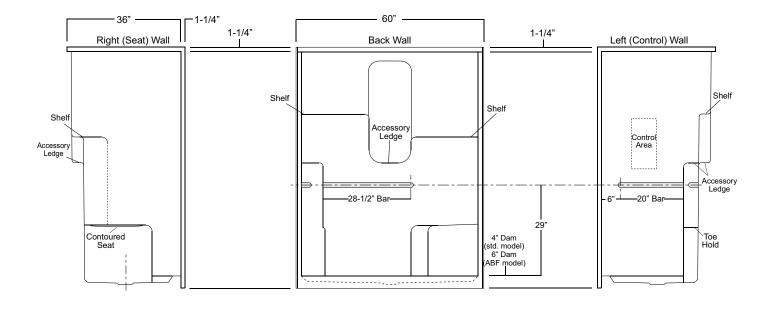
Package Order No.: BP1-60 (2-bar only package)

Upgrade Package No.: BP1-60 WHT (1-1/4" dia., white powder coat, 2-bar only package)

BP1-60 OFW (1-1/4" dia., off-white powder coat, 2-bar only package)

BP1-60 SNK (1-1/4" dia., satin nickel, 2-bar only package)

Package Includes: Factory installed, 1-1/2" dia. stainless steel, 2-bar package with basic reinforcement for components (as shown). NOTE: Positioning of factory installed components allow for the installation of a shower enclosure.





Package Order No.: BP2-60 (3-bar only package)

Upgrade Package No.: BP2-60 WHT (1-1/4" dia., white powder coat, 3-bar only package)

BP2-60 OFW (1-1/4" dia., off-white powder coat, 3-bar only package)

BP2-60 SNK (1-1/4" dia., satin nickel, 3-bar only package)

Package Includes: Factory installed, 1-1/2" dia. stainless steel, 3-bar package with basic reinforcement for components (as shown). NOTE: Positioning of factory installed components allow for the installation of a shower enclosure.

