spirax sarco

M33S ISO Full Bore Ball Valve API 6D 2" to 8" ASME 150 and ASME 300 (Medium Pressure Applications)

Description

Produced in accordance with API 6D the M33S ISO full bore two-piece body ball valve with floating ball, has been designed for use as an isolating valve, not a control valve. It can be used with the majority of industrial fluids on applications, which include steam, condensate, water, oil, gases, and other fluids within its operating range.

The M33S ISO ASME has as standard an ISO mounting pad in accordance with ISO 5211.

Available types

M33S2 ISO	Zinc plated carbon steel body, PDR 0.8 seats (for high temperatures) and ISO mounting.				
M33S3 ISO	Stainless steel body, PDR 0.8 seats (for high temperatures) and ISO mounting.				

Standards

This product fully complies with the requirements of the European Pressure Equipment Directive 97/23/EC and carries the **(** mark when so required.

This product is available with certification to EN 10204 3.1. Note: All certification / inspection requirements must be stated at the time of order placement.

Options

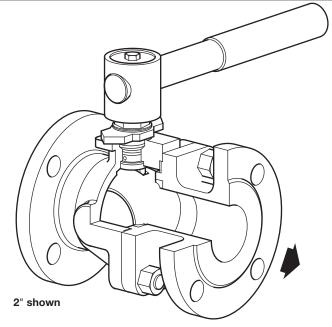
- Hollow ball for 6" and 8" sizes Not API 6D rated.
- · Self-venting ball.
- · Ring joint flanges.
- Extended stems to allow full insulation for 3" and 4" sizes.*
- Operation by mechanical or pneumatic actuator URPA series
- Operation by pneumatic actuator URPA series and mechanical declutchable actuator.
- Lockable handle.*
- Materials according to NACE MR 0175.
- · Surge valve.
- Drain plug.
- *manual operation only

Sizes and pipe connections 2", 2½", 3", 4", 6" and 8"

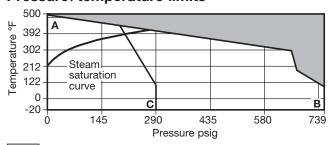
Standard flange ASME Class 150 and 300 with face-to-face dimensions according to B 16.10.

Technical data

Flow characteristic	Modified linear
Port	Full bore
Leakage test procedure to	ISO 5208 (Rate A) / EN 12266-1 (Rate A)
	and BS 5351
Antistatic device	Complies with ISO 7121 and BS 5351



Pressure/temperature limits



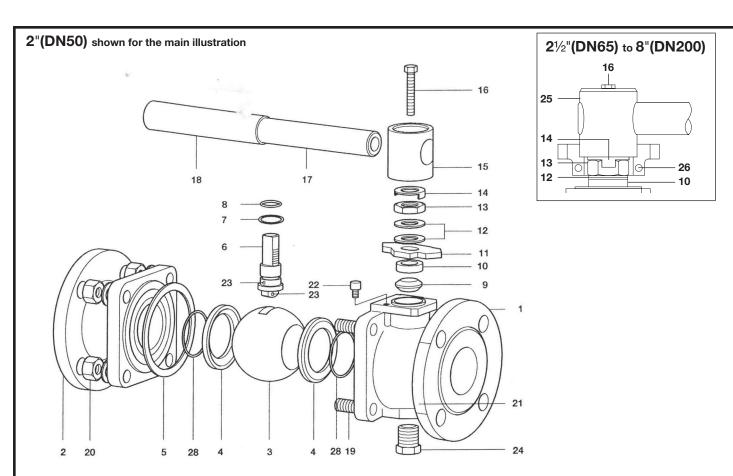
The product must not be used in this region. A-B Flanged ASME 300.

A-C Flanged ASME 150.

	agea / .e= .e.	•			
PMA	Maximum allowable	ASME 150	2	90 psig@	100°F
FIVIA	pressure	ASME 300	7	39 psig@	100°F
TMA	TMA Maximum allowable				0psiq
	temperature			00016	-opoig
Minim	num allowable tempe	rature			-20°F
PMO Maximum operating pressure for saturated steam service 253 psi				3 psig	
TMO Maximum operating temperature 500°F@0psig					0psig
				-20°F Sarco	
ΔΡΜΣ	(Maximum differentia	al pressure is limited	I to the PN	ЛО	
Designed for a maximum ASME 150 413 psig					3 psig
cold hydraulic test pressure of: ASME 300 1109 psiç				9 psig	

Local regulation may restrict the use of this product below the conditions quoted. Limiting conditions refer to standard connections only. In the interests of development and improvement of the product, we reserve the right to change the specification.

TI-P133-63-US 12.14

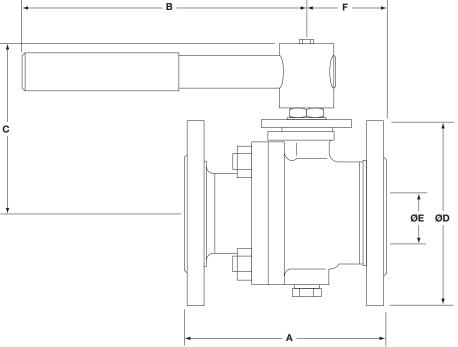


ls

No.	Part		Material	
1	Body	M33S2 ISO	Zinc plated carbon steel	ASTM A 216 WCB
'		M33S3 ISO	Stainless steel	ASTM A 351 CF8M
2	la a aut	M33S2 ISO	Zinc plated carbon steel	ASTM A 21 6 WCB
	Insert	M33S3 ISO	Stainless steel	ASTM A 351 CF8M
3	Solid ball		Stainless steel	AISI 316
*4	Seats		Carbon and graphite R-PTFE	PDR 0.8
*5	Body gasket		Graphoil with metal insert	
6	Stem		Stainless steel	AISI 316 / AISI 420
*7	Lower stem seal		Carbon and graphite R-PTFE	
*8	'O' ring		Viton	
*9	Upper stem packi	ing	PTFE	
10	Separator		Zinc plated carbon steel	SAE 1010
11	Stop plate with indicator for 2"		Zinc plated carbon steel	SAE 1010
12	Belleville stem washer		Carbon steel / stainless steel	
13	Gland nut		Carbon steel	SAE 12L14
14	Locking plate		Stainless steel	AISI 304
15	Adaptor 2"		Zinc plated SG iron	
16	Screw		Carbon steel	Grade 5
17	Handle		Zinc plated carbon steel	SAE 1010
18	Grip		Vinyl (Blue)	
19	Stud		Carbon steel	A1 93-B7
20	Nut		Zinc plated carbon steel	A1 94-2H
21	Photochemical na	me-plate	Stainless steel	AISI 304
22	Stop screw		Zinc plated carbon steel	SAE 12L14
23	Antistatic device ball		Stainless steel	AISI 304
24	Drain plug (option	al)	Carbon steel	
25	Adaptor with indic	cator for 21/2" to 8"	Zinc plated SG iron	
26	Stop screw for 21/2		Carbon steel	
27	Lifting eye 8" not	shown	Zinc plated carbon steel	SAE 1010
*28	'O' ring		EPDM	
481 .				

*Note: Available spare parts sold as a kit.

Dimensions/weights (approximate) in inches and lbs Flanged ASME 150 Size В С D Ε F Weight 2" 7.0 5.5 6.0 2.0 2.8 10.8 24 21/2" 7.5 16.3 6.3 7.0 3.2 36 3" 8.0 20.3 6.6 7.5 2.9 3.4 44 4" 9.0 8.0 9.0 3.9 4.2 78 27.5 6" 15.5 33.5 11.1 10.9 5.9 7.8 177 8" 18.0 37.4 12.5 13.5 7.9 9.0 309 Flanged ASME 300 Size В С D F Е Weight 2" 8.5 10.8 5.5 6.5 2.0 3.4 33 21/2" 9.5 16.3 6.3 7.5 2.5 3.6 50 3" 11.1 20.3 6.6 8.3 2.9 3.9 66 4" 12.0 27.5 8.0 10.0 3.9 4.8 110 6" 15.8 11.1 12.5 5.9 7.0 245 33.5 8" 19.7 37.4 12.5 15.0 7.9 8.4 409



C_v values

Inches	2"	21/2"	3"	4"	6"	8"
Cv	346	497	867	1191	2786	5549

Operating torque lb/ft

Inches	2"	2 ½"	3"	4"	6"	8"
lb/ft	44	59	73	147	442	553

The torque figures shown are for a valve at maximum operating pressure that is operated frequently. Valves that are subject to long static periods, may require greater break-out torque.

Safety information, installation and maintenance

Installation and Maintenance Instructions, IM-P133-65.

How to order

	Size	2", 2½", 3", 4", 6", 8"
	Model	M33S_ISO
Specify:	Body material	2 = Carbon steel
	body illaterial	3 = Stainless steel
	Flanges	ASME 150 or ASME 300

Example: 1 off Spirax Sarco 2" flanged ASME 150 M33S2 ISO ball valve.

Spirax Sarco, Inc., 1150 Northpoint Blvd., Blythewood, SC 29016 • Phone: (803) 714-2000 • Fax: (803) 714-2222

Spare parts

The spare parts available are shown in solid outline. Parts drawn in broken line are not supplied as spares.

Available spares

Seats, body gasket, steam seals, stem 'O' ring set and seat 'O' ring

4, 5, 7, 8, 9, 28

How to order spares

Always order spares by using the description given in the column headed 'Available spares' and state the size and type of ball valve. **Example:** 1 - Seats, body gasket, stems seals and stem and seat 'O' ring set for a Spirax Sarco 3" flanged ASME M33S2 ISO ball valve

