For Non-Health Hazard Applications

Job Name	Contractor
Job Location	Approval
Engineer	Contractor's P.O. No.
Approval	Representative

LEAD FREE*

Series LF9D

Dual Check Valve with Intermediate Atmospheric Vent

Sizes: 1/2" M3, 3/4" M2

Series LF9D is specially made for smaller supply lines and ideally suited for ice makers, steamers, laboratory equipment, processing tanks, sterilizers, dairy equipment and similar applications. It is particularly recommended for boiler feed lines to prevent backflow when supply pressure falls below system pressure.

Series LF9D is suitable for use on hot or cold water and can be used under continuous pressure. It features a primary check valve utilizing a rubber disc seating against a mating rubber part to ensure tight closing. A secondary check valve utilizes a rubber disc-to-metal seating. In the event of fouling of the downstream check valve, leakage would be vented to atmosphere through the vent port thereby safeguarding the potable water system. Construction is a lead free* brass body with stainless steel working parts, integral strainer and durable rubber discs. Female union inlet and outlet connections. Sizes ½" and ¾". Drain is ½" thread connection.

Features

- True line-sized construction allows the check modules to open further allowing dirt and debris to pass more freely reducing check fouling
- Stainless steel internal parts
- Maximum flow at low pressure drop
- Furnished with union connections to facilitate removal and replacement for maintenance
- Compact for economy combined with performance
- · Design simplicity for easy maintenance
- Can be installed vertically or horizontally
- Lead Free* construction

Specifications

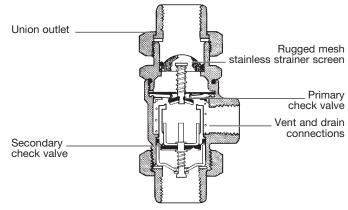
For Backflow Preventers with Atmospheric vents

A Dual Check Valve with Atmospheric Vent shall be installed at referenced cross-connections. Valve shall feature stainless steel and rubber internals protected by an integral strainer. Primary check shall be rubber to rubber seated, backed by the secondary check with rubber to metal seating. Device shall be certified lead free. The device shall be ASSE approved under Std. 1012 and shall be a Watts Series 9D.



LF9D-M3

May also be installed vertically



Lead free* brass body construction and stainless working parts throughout

Options

-S for ½" (15mm) union end solder connections.

NOTICE

The information contained herein is not intended to replace the full product installation and safety information available or the experience of a trained product installer. You are required to thoroughly read all installation instructions and product safety information before beginning the installation of this product.

NOTICE

Inquire with governing authorities for local installation requirements

*The wetted surface of this product contacted by consumable water contains less than 0.25% of lead by weight.



Materials

Lead free* brass body construction Stainless steel internal parts

Durable, tight seating rubber check valve assemblies

Pressure — Temperature

Temperature Range 33°F – 250°F (0.5°C – 121°C) Maximum Working Pressure:175psi (12.1 bar) Minimum Required Pressure: 25psi (1.7 bar)

Standards

ASSE 1012 CSA B64

Approvals





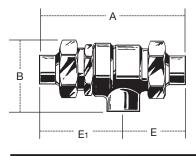
Certified by CSA

Tested and approved Conformance with Standard 1012 of the American Society of Sanitary Engineers and by all principal cities, states and areas having these requirements.

NOTICE

This valve should only be used and properly installed so that spillage of water could not cause damage. To avoid water damage due to valve operation, a drain pipe must be installed. It should terminate approximate 12" (305mm) above a floor drain or through an air gap piped to a floor drain, or other suitable place of disposal. Under no circumstances, should the vent opening or drain line be plugged.

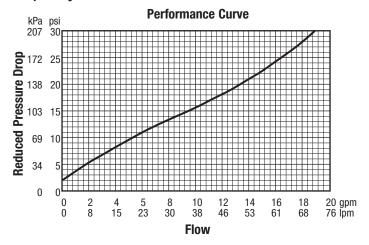
Dimensions - Weight



MODEL DIMENSIONS WEIGHT SIZE E1 Α LF9DM3 1/2 415/16 125 29/16 115/16 29/16 11/2 65 49 65 .68 LF9DM3-S 43/8 **2**⁹/₁₆ 1/2 29/16 65 115/16 49 11/2 111 65 .68 1¹⁵/₁₆ LF9DM2 3/4 41/2 **2**9/16 29/16 65 49 65 13/4 114 79 LF9DM2-S 3/4 413/16 122 29/16 65 21/16 52 23/4 70 13/4 .79

WWATTS®

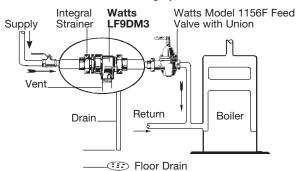
Capacity



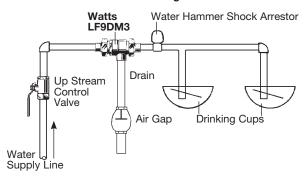
Installations

Boiler Installation

Watts LF9DM3 Heating System Installation



Livestock Drinking Fountains



ES-LF9D 1914 © 2019 Watts