

Components™

12" grab bar **K-25159**

Features

- 12" (305 mm) bar.
- Provides minimum 300 lb. load capacity.
- Coordinates with other products in the Components collection.

Material

- Premium metal construction for durability and reliability.
- KOHLER finishes resist corrosion and tarnishing.

Installation

Installation hardware and template included.

Recommended Products/Accessories

K-23729 Stainless steel cleaner



ADA

Codes/Standards

ADA

ICC/ANSI A117.1

KOHLER® Faucet Lifetime Limited Warranty

See website for detailed warranty information.

Available Colors/Finishes

Color tiles intended for reference only.

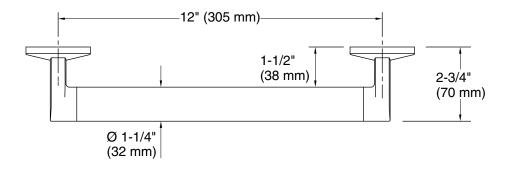
Color	Code	Description
	CP	Polished Chrome
	BN	Vibrant® Brushed Nicke
	BL	Matte Black




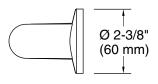


Components[™]

12" grab bar **K-25159**







Technical Information

All product dimensions are nominal. Installation Type: Wall-mount

Material: Zinc, Stainless Steel

Notes

Install this product according to the installation instructions.

WARNING: Risk of personal injury. The wall plates on the grab bar must be mounted to a brace between the wall studs. This will ensure that the weight of the user is adequately supported.

ADA compliant when installed to the specific requirements of these regulations.