TI-P373-14 CMGT Issue 5



Bronze Piston Actuated On/Off Valves

Description

A 2-port pneumatically actuated on/off bronze valve for use on water, air, oil and gases. It can also be used on lower specification steam applications.

A pneumatic signal acts on the actuator piston to open or close the valve with a spring return action. The valve plugs have a PTFE soft seal (G) to provide a tight shut-off. A valve position indicator is included on standard and flow regulator models.

Valves are available with one of three sizes of actuator:

Type 1 (45 mm), Type 2 (63 mm) and Type 3 (90 mm) with the following action options:

- NC (Normally Closed) These valves are designed for flow over the seat (port 1 to 2). Caution: Not recommended for waterhammer prevention.
- NO (Normally Open) These valves are designed for flow under the seat (port 2 to 1). Can be used to prevent waterhammer on
 valve closure in liquid applications.
- BD (Bi-Directional normally closed) These valves are designed for special applications that require flow in both directions and
 incorporates an anti-waterhammer design for liquid applications flowing under the seat (port 2 to 1). Note: To help prevent the
 possibility of waterhammer on liquid applications flowing over the seat (port 1 to 2) the pressure should not exceed 1 bar g.

Optional extras (see 'Valve selection guide', page 9):

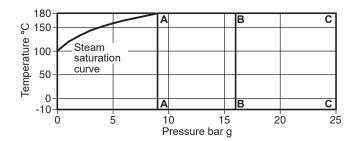
Flow regulator



Sizes, pipe connections and actuator combinations

Valve type	Pipe connections	. ASIVE SCTION		Type	Actuator model	DN15 ½"	DN20 3/4"	DN25 1"	DN32 11/4"	DN40 1½"	DN50 2"
			(flow over seat)	1	PF51G - 1NC	•	•	•			
		NC		2	PF51G - 2NC	•	•	•	•	•	•
				3	PF51G - 3NC			•	•	•	•
				1	PF51G - 1NO	•	•	•			
PF51G	Screwed to BSP or NPT	NO		2	PF51G - 2NO	•	•	•	•	•	•
		(now under seat)	3	PF51G - 3NO			•	•	•	•	
		BD normally clo	Bi-Directional	1	PF51G - 1BD	•	•	•			
			normally closed	2	PF51G - 2BD	•	•	•	•	•	•
			flow under seat)	3	PF51G - 3BD			•	•	•	•

Pressure/temperature limits



- A A Maximum operating pressure on saturated steam 9 bar g
- **B B** Maximum operating pressure on size 2" 16 bar g
- ${f C}$ ${f C}$ Maximum operating pressure on sizes $\frac{1}{2}$ " to $\frac{1}{2}$ " 25 bar g

De des de cione e condition e	O I DOD NDT	DN15 - DN32 (½" - 1½")	PN25
Body design conditions	Screwed BSP or NPT	DN50 (2")	PN16
PMA Maximum allowable pressure			25 bar g
TMA Maximum allowable temperatur	e		180 °C
Minimum allowable temperature			-10 °C
PMO Maximum operating pressure for	or saturated steam service		9 bar g @ 180 °C
TMO Maximum operating temperatur	re		180 °C
Minimum operating temperature	(Note: For lower operating te	emperatures consult Spirax Sarco)	-10 °C
A male is not to make a market in a limite.	Maximum		60 °C
Ambient temperature limits	Minimum		-10 °C
Note: Protection from environmental i provided for outdoor installations.	nfluences (e.g. UV radiation, humidit	y, chemicals) is required. Ensure tha	at adequate shelter is
ΔPMX Maximum differential pressure			(see page 4)
Designed for a maximum cold hydrauli	c test pressure of:		1.5 x PMA (PN rating)
Note: With internals fitted, test pressur	re must not exceed ΔPMX		

Technical details

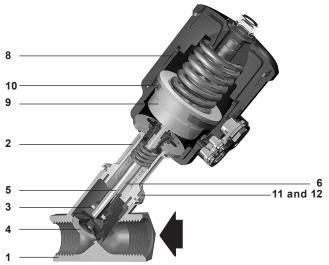
recillical details				
Leakage		PTFE soft seal		ASME Class VI
Flow characteristic		Fast opening		On/off
	PF51G-NC	Flow over seat		Port 1 to 2
Flow direction	PF51G-NO	Flow under seat		Port 2 to 1
riow direction	PEC100 PP	Flow over seat		Port 1 to 2
	PF51GG-BD	Flow under seat		Port 2 to 1
Pilot media		Air or water		60 °C maximum
Actuator rotation		360°		
	Pilot connection		Maximum pilot pressure	
A - 4 4 4	Type 1 = 45 mm diameter		1/8" BSP	10 bar g (145 psi g)
Actuator type and size	Type 2 = 63 mm diameter		1⁄4" BSP	10 bar g (145 psi g)
	Type 3 = 90 mm diameter		1⁄4" BSP	8 bar g (116 psi g)


K_{vs} values

Size	DN15	DN20	DN25	DN32	DN40	DN50	For conversion:
	½"	3/4"	1"	11/4"	1½"	2"	C_v (UK) = K_v x 0.963
K _{vs}	4.5	8.0	15.6	24.6	42.0	57.0	$C_{v}(US) = K_{v} \times 1.156$

Materials



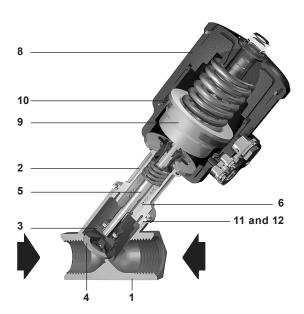




No.	Part	Material	
1	Body	Bronze	EN 1982 CC491K
2	Bonnet	Bronze ½" and 1"	EN 1982 CC491K
3	Plug	Stainless steel	AISI 316L
4	Valve plug seal	PTFE	
5	Valve stem	Stainless steel	AISI 316
6	Stem seals	PTFE chevrons	
7*	Stem 'O' ring	Viton	
8	Actuator housing	Glass filled polyamide	
9	Piston	Glass filled polyamide	
10	Piston lip seal	Viton	
11	Gasket	PTFE	

^{*} Note: Item 7 is not shown.

BD (Bi-Directional normally closed)



ΔPMX - Maximum differential pressures for PF51G piston actuated valves

PF51G-NC (Normally closed)

		Actuator			Pilot P	ressure
Model	Valve size	diameter (mm)	Flow direction (port 1 to 2)	Maximum differential pressure (bar)	Minimum (bar)	Maximum (bar)
	DN15 - (½")	45	over seat	16	1.8	10
PF51G-1NC	DN20 - (¾")	45	over seat	16	1.8	10
	DN25 - (1")	45	over seat	16	1.8	10
	DN15 - (½")	63	over seat	20	1.5	10
	DN20 - (¾")	63	over seat	20	1.5	10
DEE40 0110	DN25 - (1")	63	over seat	20	1.5	10
PF51G-2NC	DN32 - (11/4")	63	over seat	16	3.0	10
	DN40 - (1½")	63	over seat	16	3.0	10
	DN50 - (2")	63	over seat	11	3.0	10
	DN25 - (1")	90	over seat	20	1.0	8
DE540 ANO	DN32 - (11/4")	90	over seat	16	2.5	8
PF51G-3NC	DN40 - (1½")	90	over seat	16	2.5	8
	DN50 - (2")	90	over seat	15	2.5	8

PF51G-NO (Normally open)

		Actuator			Pilot P	ressure
Model	Valve size	diameter (mm)	Flow direction (port 2 to 1)	Maximum differential pressure (bar)	Minimum (bar)	Maximum (bar)
	DN15 - (½")	45	under seat	16	1.8	10
PF51G-1NO	DN20 - (¾")	45	under seat	16	1.8	10
	DN25 - (1")	45	under seat	16	1.8	10
	DN15 - (½")	63	under seat	16	1.5	10
	DN20 - (¾")	63	under seat	16	1.5	10
DE-10 0110	DN25 - (1")	63	under seat	16	1.5	10
PF51G-2NO	DN32 - (11/4")	63	under seat	16	1.5	10
	DN40 - (1½")	63	under seat	16	1.5	10
	DN50 - (2")	63	under seat	12	1.5	10
	DN25 - (1")	90	under seat	16	1.0	8
DE-10 0110	DN32 - (11/4")	90	under seat	16	1.0	8
PF51G-3NO	DN40 - (1½")	90	under seat	16	1.0	8
	DN50 - (2")	90	under seat	16	1.0	8

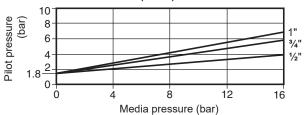
PF51G-BD (Bi-Directional normally closed)

		Actuator	Flow	* Maximum differential	Flow	* Maximum differential pressure	Pilot pressure	
Model	Valve size	diameter (mm)	direction (port 1 to 2)	pressure (port 1 to 2) (bar)	direction (port 2 to 1)	(port 2 to 1) (bar)	Minimum (bar)	Maximum (bar)
	DN15 - (½")	45	over seat	16	under seat	16.0	5.0	10
PF51G-1BD	DN20 - (3/4")	45	over seat	16	under seat	7.0	5.0	10
	DN25 - (1")	45	over seat	16	under seat	5.0	5.0	10
	DN15 - (½")	63	over seat	16	under seat	16.0	3.8	10
	DN20 - (¾")	63	over seat	16	under seat	16.0	3.8	10
DE540 ADD	DN25 - (1")	63	over seat	16	under seat	11.0	3.8	10
PF51G-2BD	DN32 - (11/4")	63	over seat	16	under seat	6.0	3.3	10
	DN40 - (1½")	63	over seat	12	under seat	4.0	3.3	10
	DN50 - (2")	63	over seat	8	under seat	2.5	3.8	10
	DN25 - (1")	90	over seat	16	under seat	14.0	3.3	8
DE540 ADD	DN32 - (11/4")	90	over seat	16	under seat	12.0	3.3	8
PF51G-3BD	DN40 - (1½")	90	over seat	16	under seat	8.0	3.3	8
	DN50 - (2")	90	over seat	14	under seat	5.0	3.3	8

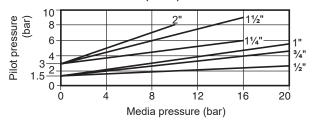
Pilot/media pressure relationship

PF51G-NC (Normally Closed)

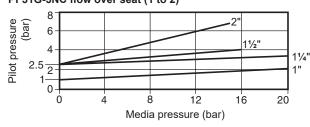
PF51G-1NC flow over seat (1 to 2)



PF51G-2NC flow over seat (1 to 2)

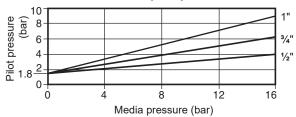


PF51G-3NC flow over seat (1 to 2)

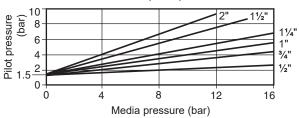


PF51G-NO (Normally Open)

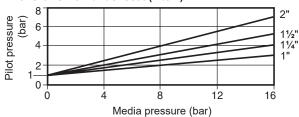
PF51G-1NO flow under seat (2 to 1)



PF51G-2NO flow under seat (2 to 1)

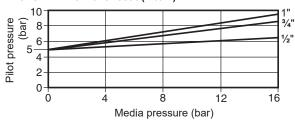


PF51G-3NO flow under seat (2 to 1)

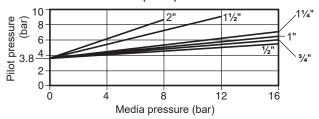


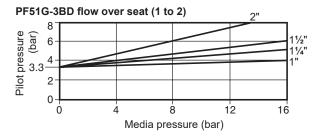
PF51G-BD (Bi-Directional normally closed)

PF51G-1BD flow over seat (1 to 2)



PF51G-2BD flow over seat (1 to 2)

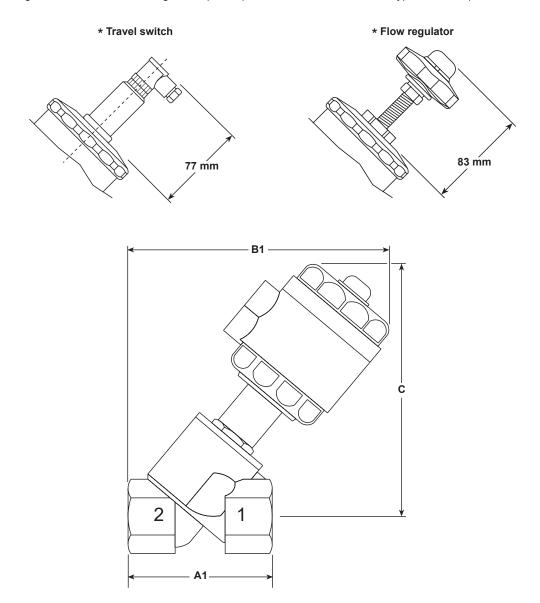




Dimensions and weights (approximate) in mm and kg

Valve size	Act	uator type and size	A1	B1	С	D	Weight*
DN15 - ½"	1	(45 mm)	65	144	136	123	0.8
DN 13 - 72	2	(63 mm)	65	192	184	171	1.2
	1	(45 mm)	75	49	142	126	0.9
DN20 - ¾"	2	(63 mm)	75	198	192	176	1.3
DN25 - 1"	1	(45 mm)	90	168	161	141	1.1
	2	(63 mm)	90	212	205	185	1.5
	3	(90 mm)	90	223	216	196	2.2
DN32 - 11/4"	2	(63 mm)	110	225	217	193	1.9
DN32 - 174	3	(90 mm)	110	234	227	202	2.4
DN40 41/"	2	(63 mm)	120	230	25	198	2.4
DN40 - 1½"	3	(90 mm)	120	239	235	207	2.6
DN50 - 2"	2	(63 mm)	150	248	241	207	2.9
	3	(90 mm)	150	257	250	216	3.3

^{*}Note: Add 0.2 kg for travel switch or flow regulator options (not available for use with the Type 1 actuator).



Valve selection guide

Valve size	DN15 (115 (½"), DN20 (¾"), DN25 (1"), DN32 (1¼"), DN40 (1½") and DN50 (2")						
Valve type	Р	= Piston valve		Р				
Valve characteristic	F	= Fast opening		F				
Body material	5	= Bronze		5				
	1	= Screwed	BSP or NPT	1				
Valve plug seal	G	= PTFE		G				
	1	= 45 mm diameter	(for valve sizes ½" to 1")					
Actuator type	2	= 63 mm diameter	(for valve sizes ½" to 2")	2				
	3	= 90 mm diameter	(for valve sizes 1" to 2")					
	NC	= Normally Closed						
Valve position	NO	= Normally Open		NC				
	BD	= Bi-Directional						
	Blank	= No options requir	red					
			Provides indication of open or closed valve position through a magnetic reed switch with volt free contacts.					
Optional	I	= Travel switch	Voltage (V) = 500 V, Maximum rating: Current (I) = 0.5 A, Power (P) = 30 VA.					
Орионаг			Available on Type 2 and Type 3 actuators with suffix 'I' if this option is required.					
	R	= Flow regulator	Provides manual control of maximum flow through the valve. Can also provide manual shut-off on normally open valves. Available on Type 2 and Type 3 actuators with suffix 'R' if this option is required.					

Note: Shaded areas represent fixed parameters

Valve selection guide example DN25 G 2



How to order

Example: 1 off Spirax Sarco 1" PF51G-2NC bronze piston actuated on/off valve having screwed BSP connections.

Spare parts

A seal kit is available for all valve and actuator sizes comprising: Piston lip seal, stem 'O' ring, valve head seal (PTFE), body seal.

How to order spare seal kits

Always order spares by specifying the valve size, type and date code (given on the actuator label i.e. 120 = week 12, year 2000).

Example: 1 off Seal kit for a 1" PF51G-2NC, date code 120.

Safety information, installation and maintenance

For full details, see the Installation and Maintenance Instructions supplied with the product.

Installation note: These valves can be mounted in any orientation. The actuator can be rotated 360° in the direction indicated on the product label to facilitate easy pilot mounting connection.

Associated equipment

Pilot solenoid

Type DM 3-port two way electropneumatic pilot solenoid valve that can be directly mounted (banjo connection) to the PF51G-NC, NO and BD series piston actuated valves to provide actuator pilot pressure to open normally closed or close normally open valves. Suitable for air or water operating media. The valve is supplied with a DIN connector. For full details refer to the relevant Technical Information Sheet.

Available types

	J 1			
Model	Туре	Actuator	Voltage/Frequency	Connection
DM11	1	45 mm	230/50 or 240/60 Vac	1/8" BSP
DM12	1	45 mm	110/50 or 120/60 Vac	1/8" BSP
DM13	1	45 mm	24/50 or 24/60 Vac	1/8" BSP
DM14	1	45 mm	24 Vdc	1/8" BSP
DM21	2	63 mm	230/50 or 240/60 Vac	1/4" BSP
DM22	2	63 mm	110/50 or 120/60 Vac	1/4" BSP
DM23	2	63 mm	24/50 or 24/60 Vac	1/4" BSP
DM24	2	63 mm	24 Vdc	1/4" BSP
DM31	3	90 mm	230/50 or 240/60 Vac	1⁄4" BSP
DM32	3	90 mm	110/50 or 120/60 Vac	1⁄4" BSP
DM33	3	90 mm	24/50 or 24/60 Vac	1⁄4" BSP
DM34	3	90 mm	24 Vdc	1/4" BSP



How to order

Example: 1 off Spirax Sarco DN25 PF63G-2NC stainless steel piston actuated on/off valve having flanged EN 1092 PN40 connections.

Spare parts

A seal kit is available for all valve and actuator sizes comprising: Piston lip seal, stem 'O' ring, valve head seal (Modified PTFE G500), body seal and 'O' ring.

How to order spare seal kits

Always order spares by specifying the valve size, type and date code (given on the actuator label i.e. 02/14 = Month 02, Year 2014). **Example:** 1 off Seal kit for a 1" PF61G-2NC, date code 02/14.

Safety information, installation and maintenance

For full details, see the Installation and Maintenance Instructions supplied with the product.

Installation note: These valves can be mounted in any orientation. The actuator can be rotated 360° in the direction indicated on the product label to facilitate easy pilot mounting connection.