# LEGACY SERIES SHOWER STALL



#### 60-INCH MODEL

## SH-6034 DS

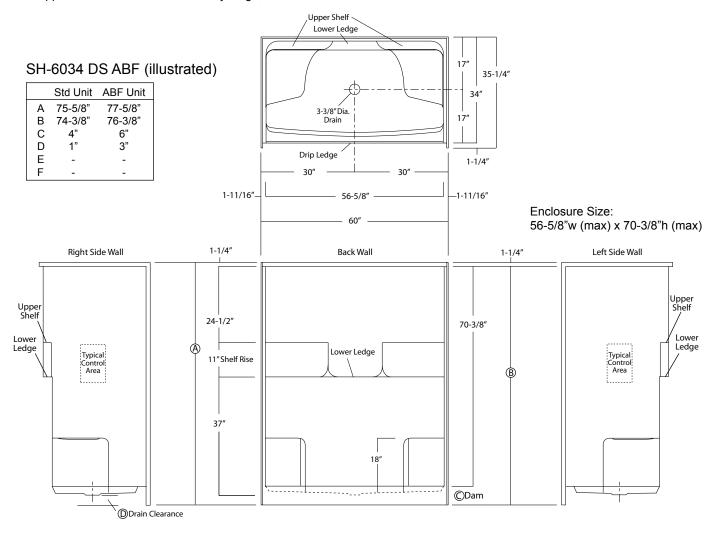
Rough-In Dimensions	60" wide x 35-1/4" deep x 75-5/8" high (w/ 4-inch dam)
Finished Dimensions	60" wide x 34" deep x 74-3/8" high (w/ 4-inch dam)
Unit Features  Home Innovation LAB CERTIFIED™	<ul> <li>One - Piece Fiberglass Composite Construction</li> <li>Sanitary Grade Polyester Gelcoat Surface</li> </ul>
	<ul> <li>3-3/8" Dia. Center Drain (see reverse side for location)</li> <li>Dual / Contoured Corner Seats</li> </ul>
	Elevated Back Wall Shelves
	<ul> <li>Flat Wall Design To AccommoVdate Grab Bar &amp; Seat Applications</li> <li>Low Profile Dam (standard)</li> </ul>
	Textured Floor Pattern
	Balsa Wood Core Floor Structure
Special Notes	<ul> <li>Optional ABF Model (provides 3 Inches of drain clearance)</li> </ul>
	<ul> <li>Factory Applied Reinforcement Packages Available</li> </ul>
	<ul> <li>Factory Applied Bar Only Package Available</li> </ul>

### LEGACY SERIES SHOWER STALL

Order No.: SH-6034 DS (4" dam)

#### SH-6034 DS ABF (6" dam)

60" x 34", one-piece gelcoated fiberglass shower stall with a 4" low profile dam (1" drain clearance), dual contoured corner seats, dual upper shelves and lower accessory ledge, wall surround, and center drain.

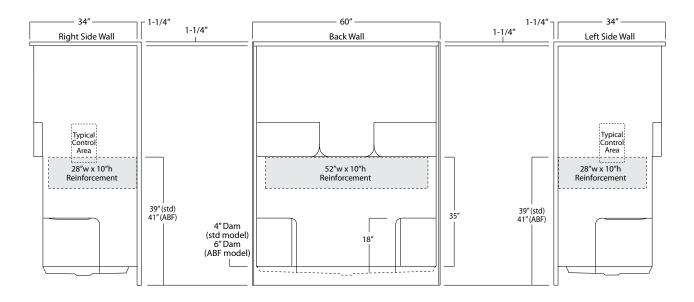




#### Package Order No.: FH (Fair Housing wall reinforcement)



Package Includes: Factory applied, HUD-FHA compliant (Fair Housing), structurally reinforced wall areas (as shown) for the independent field application of bars.

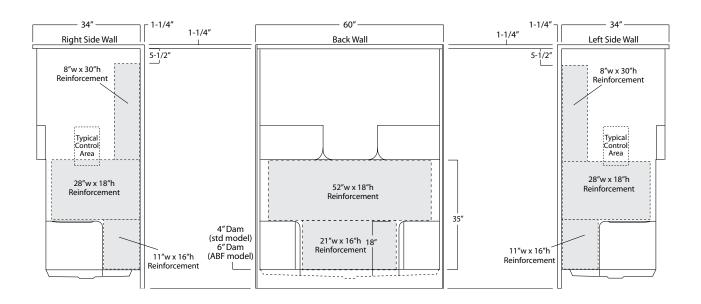


#### Package Order No.: 3SM (3-side, mid-level wall reinforcement)



Package Includes: Factory applied, 3-side, mid-level, structurally reinforced wall areas (as shown), exceeding 'Fair Housing' (HUD/FHA) requirements.

NOTE: Factory installed component packages available with listed reinforcement.



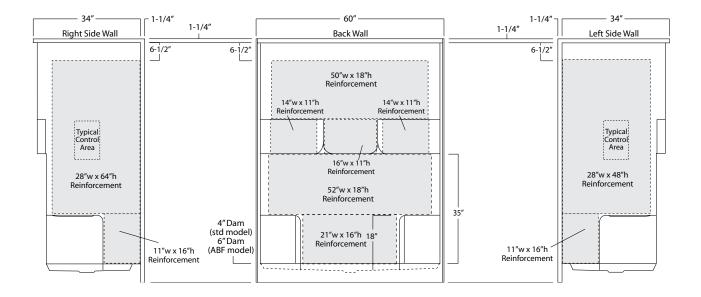


#### Package Order No.: 3SF (3-side, full-wall reinforcement)



Package Includes: Factory applied, 3-side, full-wrap, structurally reinforced wall areas (as shown), exceeding 'Fair Housing' (HUD/FHA) requirements, for the independent field application of bars.

NOTE: Factory installed component packages available with listed reinforcement.

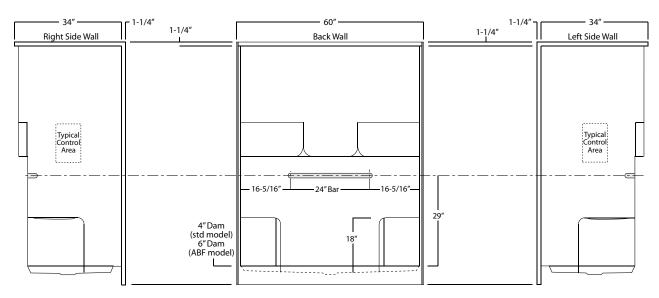


Package Order No.: BP5-60 (single-bar only package)

Upgrade Package No.: BP5-60 WHT (1-1/4" dia., white powder coat, single-bar only package)

ActivLife solutions

Package Includes: Factory installed, 1-1/2" dia. stainless steel, single, back wall bar package (as shown).



Photographic images may include optional components and appear different than actual product.

Dimensions shown are maximum. Due to the nature of the materials involved, actual unit dimensions can vary (tolerances: +/-1/8 inch)

Oasis reserves the right to modify or discontinue product and/or associated equipment without prior written or verbal notification or obligation.