# Model: PRO9.0/PRO9.0E

**Portable Generator** 







## The KOHLER Advantage

• Built to Last Since 1920

For over 90 years, hospitals, airports and military bases around the world have depended on KOHLER generators.

Premium Warranty

You get our premium 3-year limited warranty backed by a network of more than 10,000 dealers.

Custom Kits

Legs, handles, wheels, lifting kits - whatever you want, any way you want it.

• Free Loaner Program\*

If your KOHLER generator ever goes down, just swing by one of our select dealers. We'll provide a free loaner unit for warranty repairs exceeding 24 hours.

#### Standard Features

• Easy Refills

Accu-Fill<sup>™</sup> feature provides safe, easy refilling – and less spilling - with angled fuel inlet.

• Extra Engine Protection

Oil Sentry™ automatically shuts engine down in low-oil conditions.

Easy Reminders

Maintenance Minder displays hours of run time and lights up to remind you of oil/spark plug/filter changes.

GFCI Outlets

Ground-fault circuit interrupter detects unbalanced electrical current and safely shuts down power.

• Safeguards Your Investment

Automatic voltage regulator keeps voltage consistent to avoid surges or other damage.

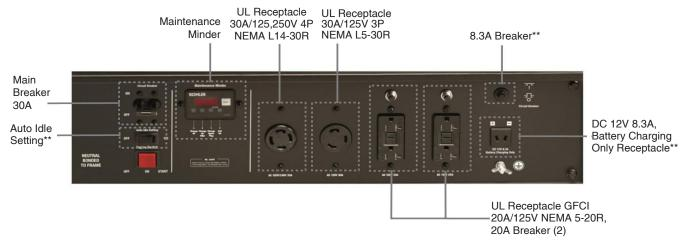
Fuel Saver\*\*

Auto-idle feature automatically set the engine to idle to save fuel.

Tri Fuel Capable

Tri Fuel Conversion Kit gives the customers fuel flexibility and convenience with Kohler portable generators.

### **Control Panel**



<sup>\*</sup> At participating dealers, based on availablilty. \*\* Featured only in model PRO9.0E

#### **Specifications**

Model Name	PRO9.0	PRO9.0E	
Model spec	PA-PRO90-3001	PA-PRO90E-3001	
Compliance	EPA 50-State		
AC rated output (running watts)	7,200		
AC maximum output (motor starting watts)	9,000		
AC voltage	120/240		
AC frequency (Hz)	57-63		
Total Harmonic Distortion	≤ 6%		
Rated VAC amperage	30.0/60.0		
Max rated amperage	37.5/75.0		
Engine displacement	429cc		
Fuel type	Unleaded Gasoline up to E10		
Engine RPM	3600		
Recommended oil	SAE30		
Automatic voltage regulation	Yes		
Choke location	Manual on engine		
Fuel shut off	Manual valve at tank		
Starting method	Recoil only	Recoil & Electric	
Low oil shutdown method	Low level		
Neutral	Neutral Bon	Neutral Bonded to Frame	
Start switch type	Toggle Type Off-On (Red)	Toggle Type Off-On-Start (Red)	
Switch location	On conf	On control panel	
Fuel gauge	Yes		
Fuel tank capacity	8 gal/30 liters		
Run time @ 50% (hours)	>11		
Battery Type	Sealed AGM		
Warranty - Residential	3 years		
Warranty - Commercial	3 years		

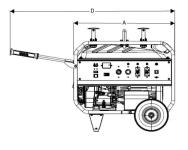
# Available U-Spec<sup>™</sup> Accessory System Options

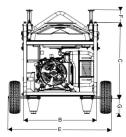
- Wheel Kit (Ø10 by 3 inch)
- Leg Kit
- Wheelbarrow Handle Kit
- Auto-Locking Hand Truck Handle Kit
- Lifting Kit
- Extension Cord Management Kit
- Isolator Kit
- 12 Volt Battery Charger Cable
- Manual Transfer Switch
- Tri-Fuel Regulator Kits
- Tri-Fuel Hose Kits

#### **Generator Set Dimensions and Weights**

A mm (in.):	747 (29.4)
B mm (in.):	544 (21.4)
C mm (in.):	566 (22.3)
D mm (in.):	1219 (48)
E mm (in.):	762 (30)
F mm (in.):	114 (4.5)
G mm (in):	140 (5.5)
Unit Weight	lbs (kg):
PRO9.0:	202 (92)
PRO9.0E:	218 (99)

Carton Length mm (in.):	777 (31)
Carton Width mm (in.):	572 (23)
Carton Height mm (in.):	599 (24)
Shipping Weight lbs (kg):	
PRO9.0:	206 (93)
PRO9.0E:	222 (101)
	, ,





NOTE: Dimensions are provided for reference only and should not be used for planning installation. Contact your local distributor for more detailed information.

Availability is subject to change without notice. The generator set manufacturer reserves the right to change the design or specifications without notice and without any obligation or liability whatsoever



© 2017 by Kohler Co. All rights reserved.