



# HAMILTON™ Siphon Jet/Top Spud Wall Hung

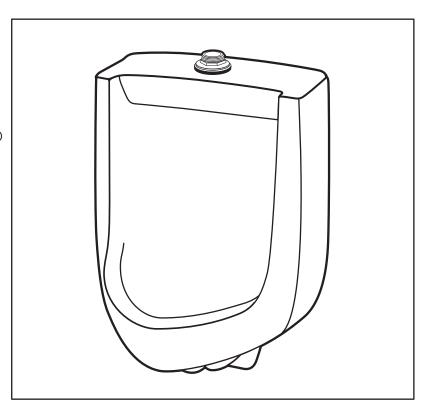


## **Features:**

- Low Consumption 1.0 gpf (3.8 Lpf)
- Half Stall Size
- Integral Flush Spreader
- Extended Shields
- Dual Hangers
- For Exposed Flushometer (top spud)
   1" x <sup>3</sup>/<sub>4</sub>" Inlet
- 2" S.P.S. Female Outlet Connection Supplied
- ADA Compliant

# **Dimensions:**

Height	26 1/2"
Width	18"
Depth	14 1/2"
Inlet	3/4"
Outlet	2"
Shipping Weight	56 lbs

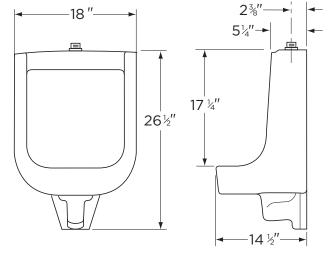


RECOMMENDED STATIC WATER PRESSURE FOR PLUMBING FIXTURES IS 20 - 80 PSI STATIC PER ANSI STANDARDS A112.19.2M APPENDIX B.

THIS FIXTURE QUALIFIES
ACCORDING TO ASME TEST
PROCEDURES AS A LOW
CONSUMPTION URINAL WITH AN
AVERAGE CONSUMPTION OF 1.0
gpf (3.8 Lpf) OR LESS.





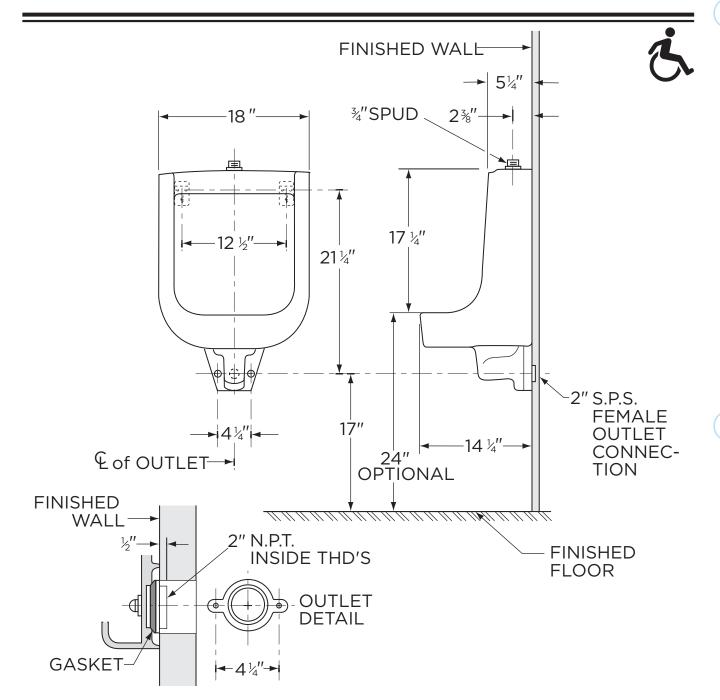


Job Name	
Date	
Model Specified	
Quantity	
Customer	
Contractor	
Architect/engineer	

www.gerberonline.com



27-770 Low Consumption Siphon Jet Top Spud Wall Hung Urinal



#### NOTES:

All dimensions are in inches. Use flush valve MFR'S recommended rough-in.

Recommended static water pressure for plumbing fixtures is 20-80 psi static per ANSI standards A112.19.2 Appendix B.

Illustrations may not be drawn to scale.

#### PLUMBERS NOTE:

Provide suitable reinforcement for all wall supports.

### IMPORTANT:

Dimensions of fixtures are nominal and may vary within the range of tolerances established by ASME Standard A 112.19.2.

THIS FIXTURE QUALIFIES ACCORDING TO ASME TEST PROCEDURES AS A LOW CONSUMPTION URINAL WITH AN AVERAGE CONSUMPTION OF 1.0 gpf (3.8 Lpf) OR LESS.

VITREOUS CHINA URINAL