

Water Heaters

SANDBLASTER® IMMERSION THERMOSTAT - CSB-IFE SERIES

Designed for use as a recovery heater having its own storage tank or booster for supplying sanitizing rinse water for dish washing.

FEATURES

 Meets the thermal efficiency and or standby loss requirements of the U.S. Department of Energy and current edition of ASHRAE/IES 90.1.

ADVANCED ELECTRONIC CONTROL

- Plain English text and animated icons display detailed operational and diagnostic information.
 Fault or Alert messages appear if an operational issue occurs.
- Immersion temperature control adjustable through a range of 90°F to 190°F.

ECONOMY MODE OPERATION

- Control system automatically lowers the Operating Set Point by a programmed value during user-defined time periods. Helps reduce operating costs during unoccupied or off - peak demand periods.
- BACnet and Modbus compatible using optional BMS Gateway module. Call 888-928-3702 for information.

LINEAR SEQUENCING

 Banks of heating elements (3 elements per bank) are energized according to adjustable (1 to 20°F) differential set points for each bank. First bank on is the last bank off. Helps reduce current surge and provides accurate water temperature control.

INCOLOY IMMERSION HEATERS

 Heavy-duty medium watt density elements have incoloy sheathing and prewired leads: provides excellent protection against oxidation and scaling

GLASS-LINED TANK

Three sizes; 50, 80 and 119 gallon capacity.
 Tank interior is coated with glass specially developed by State for water heater use. Foam insulation reduces costly heat loss. ASME (optional) maximum working pressure is 160 psi.

POWER CIRCUIT FUSING

 Protects elements and contactors from short circuits, overloading or line surges. Meets National Electric Code requirements (fusing required when current draw exceeds 48 amps).

STANDARD VOLTAGES

 208, 240 and 480V single-phase and three phase delta. Convertible from three-phase to single-phase (in field) and vice versa (except 208/54 kW). 277V single-phase also available.

TERMINAL BLOCK

Factory installed. Allows for easy service connection to block.

MAGNETIC CONTACTORS

Heavy duty; UL rated 100,000 cycles.

THREE YEAR LIMITED TANK WARRANTY

 For complete warranty information, consult written warranty or go to statewaterheaters.com.

OTHER STANDARD FEATURES

- Immersion style thermostat.
- Simplified circuitry, color coded for ease of service
- Hinged control compartment door for quick, easy access.
- Two anode rods for maximum corrosion protection.
- Cabinet has bonderized undercoat with baked enamel finish.
- Top outlet, side inlet and relief valve openings.
- Brass nipples and drain valve.
- CSA certified and ASME rated T&P relief valve.



MODELS CSB 52, 82, 120











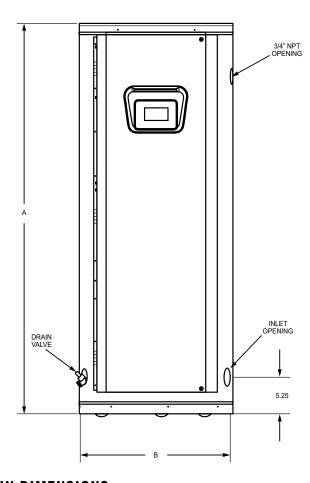
SOLID. STATE.

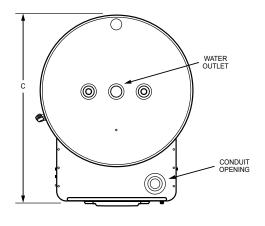


Water Heaters

OPTIONS:

- ASME 160 psi (1103 kPa) tank construction.
- UL Listed conversion kits to adjust voltage and kW requirement in the field before and after installation.
- Manifold kits for multiple tank installations. Two heaters -part # 100109231, three heaters part # 100109232 and four heaters part # 100109233.
- International voltages 220, 380, 400, 415, 575, and 600 volts, three phase available with Y connected elements.





ROUGH-IN DIMENSIONS

Model Number	Tank Capacity				Dimer	Inlet/Outlet (NPT)	Approx. Shipping Weight				
			A		В					C	
	gal.	litre	Inches	MM	Inches	MM	Inches	MM	Inches	lbs	kG
CSB-52	50	189	55-3/4	142	21-3/4	55.2	27	68.6	1-1/4	265	120
CSB-82	80	302	60-1/4	153	25-1/2	64.8	31	78.7	1-1/4	280	127
CSB-120	119	450	62-1/4	158.1	29-1/2	75	35	88.9	1-1/4	390	177

For ASME Construction add "A" to the end of the model number (example: CSB-52-24 IFEA).



Water Heaters

RECOVERY CAPACITIES

Standard kW Input	BTU/Hour	30°F	40°F	50°F	60°F	70°F	80°F	90°F	100°F	110°F	120°F	130°F	140°F
		17°C	22°C	28°C	33°C	39°C	45°C	50°C	56°C	61°C	67°C	72°C	78°C
12.3	41.000	168	126	101	84	72	56	50	46	42	39	36	63
	41,980	636	477	382	318	273	238	212	189	174	159	148	136
13.5	40.075	184	138	111	92	79	69	62	55	50	46	43	40
	46,075	698	523	419	349	299	262	233	209	190	174	161	150
15	51,195	205	154	123	102	88	77	68	61	56	51	47	44
10	51,195	775	582	465	388	332	291	258	233	211	194	149	166
10	61,434	246	184	148	123	105	92	82	74	67	62	57	53
18		930	698	558	465	399	349	310	279	254	233	215	199
24	81,912	328	246	197	164	140	123	109	98	90	82	76	70
24		1241	930	744	620	532	465	414	372	338	310	286	266
27	92,151	369	276	221	185	158	138	123	111	101	92	85	79
		1396	1047	938	609	509	523	465	410	391	340	322	299
30	102,390	410	307	246	205	176	154	137	123	112	102	95	88
30		1551	1163	930	775	665	582	517	465	423	388	358	332
36	122,868	492	369	295	246	211	184	164	148	134	123	113	105
30		1861	1396	1117	930	798	698	620	556	508	465	429	399
40.5	138,226	554	418	332	277	237	208	185	166	151	138	128	119
		2094	1570	1256	1047	897	785	698	628	634	582	537	498
45	153,585	615	461	369	307	263	230	205	184	168	154	142	132
40		2326	1745	1398	1163	997	872	755	698	634	582	537	498
E4	184,302	738	554	443	359	316	277	246	221	201	185	170	158
54		2791	2094	1675	1396	1196	1047	930	837	761	696	644	598

Figured at 1 kW (3413 BTU) = 4.1 Gallons at 100° F temperature rise.



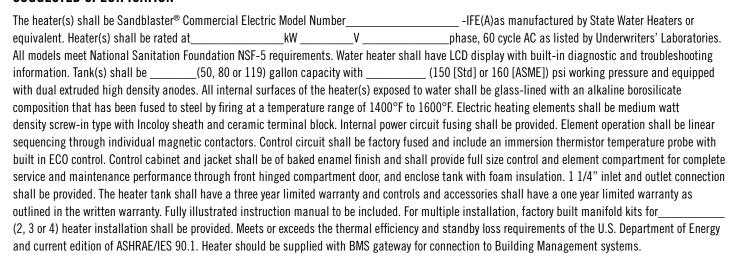
Water Heaters

kW Input	Model Numbers Tank Capacity in Gallons			Number of Elements	Element Wattage	Full Load Current in Amperes							
							Single	Phase	Three Phase				
	50	80	119			208V	240V	277V	480V	208V	240V	480V	
12.3	CSB-52-12 IFE	CSB-82-12 IFE	CSB-120-12 IFE	3	4,100	59	51	44	26	34	30	15	
13.5	CSB-52-13.5 IFE	CSB-82-13.5 IFE	CSB-120-13.5 IFE	3	4,500	64.9	56.3	48.7	28.1	37.5	32.5	16.2	
15	CSB-52-15 IFE	CSB-82-15 IFE	CSB-120-15 IFE	3	5,000	72.1	62.5	54.2	31.3	41.6	36.1	18	
18	CSB-52-18 IFE	CSB-82-18 IFE	CSB-120-18 IFE	3*	6,000	86.5	75	65	37.5	50	43.3	21.7	
24	CSB-52-24 IFE	CSB-82-24 IFE	CSB-120-24 IFE	6	4,000	115.4	100	86.6	50	66.6	57.7	28.9	
27	CSB-52-27 IFE	CSB-82-27 IFE	CSB-120-27 IFE	6	4,500	129.8	112.5	97.5	56.3	74.9	65	32.5	
30	CSB-52-30 IFE	CSB-82-30 IFE	CSB-120-30 IFE	6	5,000	144.2	125	108.3	62.5	83.3	72.2	36.1	
36	CSB-52-36 IFE	CSB-82-36 IFE	CSB-120-36 IFE	6*	6,000	173.1	150	130	75	99.9	86.6	43.3	
40.5	CSB-52-40.5 IFE	CSB-82-40.5 IFE	CSB-120-40.5 IFE	9	4,500	194.7	168.8	146.2	84.4	112.4	97.4	48.7	
45	CSB-52-45 IFE	CSB-82-45 IFE	CSB-120-45 IFE	9	5,000	216.3	187.5	162.5	93.8	124.9	108.3	54.1	
54	CSB-52-54 IFE	CSB-82-54 IFE	CSB-120-54 IFE	9	6,000	N/A	225	194.9	112.5	149.9	129.9	65	

^{*208} volt models may contain three (3) additional elements.

For ASME Construction add "A" to the end of the model number (example: CSB 52 24 IFEA).

SUGGESTED SPECIFICATION



FOR MORE INFORMATION ON SANDBLASTER® CONTACT: STATE WATER HEATERS 500 TENNESSEE WALTZ PARKWAY, ASHLAND CITY, TN 37015 • 800-365-0024 TOLL-FREE USA • STATEWATERHEATERS.COM