Job Name	Contractor
Job Location	Approval
Engineer	Contractor's P.O. No.
Approval	Representative

Series AS, AS-T Heavy Duty Cast Iron Air Separators

Sizes: 1" - 3"

Series AS Air Separator is designed for efficient separation of air from water in Hydronic Heating Systems. Watts air separators have heavy cast iron construction. They have tappings for the installation of an expansion tank and air vent. Entrapped air in the hot water heating system piping is dispersed by the internal agitator of the air separator as the water is recirculated within the heating system piping. This provides quiet efficient operation of the hot water heating system radiation.

Features

- 1/2" tappings on each side for fill valve piping
- Heavy cast iron construction
- Furnished with tappings for expansion tank and air vent
- Provides complete, purging and venting of air in the system when installed in conjunction with the Watts "FV4M1" or Duo Vent float vents
- Efficient separation of air

Models

AS – Sizes

1", 1¹/₄" 1¹/₂", 2", 2¹/₂", 3", NPT female inlet/outlet connections. With $^{1}/_{8}$ ") female threaded connection for float vent and $^{1}/_{2}$ " female threaded connection for expansion tank.

AS-T – Sizes

1" and $1^{1}/_{4}$ ", with $1/_{2}$ " feed water tapping

Pressure – Temperature

Maximum Working Pressure: 80psi (5.5 bar) at 275°F (135°C)



AS



AS-T

NOTICE

The information contained herein is not intended to replace the full product installation and safety information available or the experience of a trained product installer. You are required to thoroughly read all installation instructions and product safety information before beginning the installation of this product.

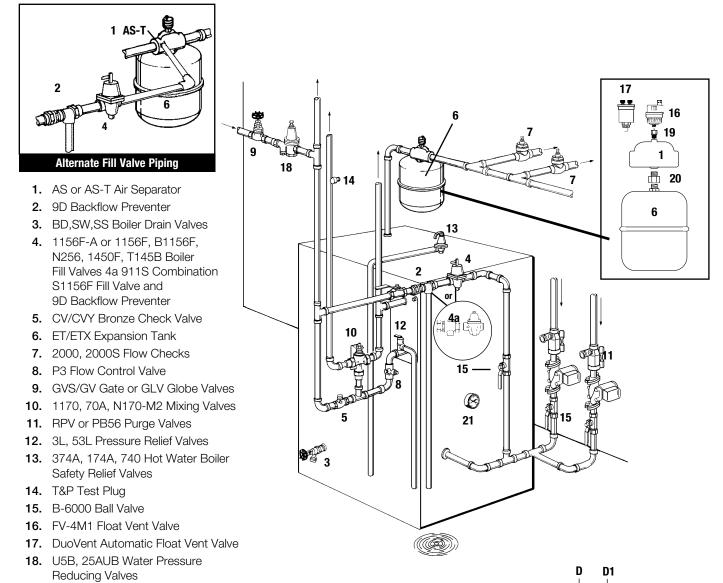
NOTICE

Inquire with governing authorities for local installation requirements

Watts product specifications in U.S. customary units and metric are approximate and are provided for reference only. For precise measurements, please contact Watts Technical Service. Watts reserves the right to change or modify product design, construction, specifications, or materials without prior notice and without incurring any obligation to make such changes and modifications on Watts products previously or subsequently sold.



Watts Specialty Items for Hydronic Heating Systems

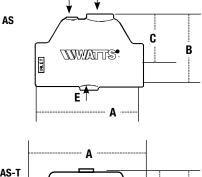


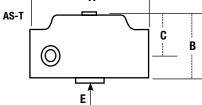
- 19. SCV 1/8" or 1/4" Service Check Valves
- 20. SCV 1/2" Service Check Valve
- **21.** DPTG Temperature/Pressure Gauge

Dimensions

MODEL	SIZE	DIMENSIONS												WEIGHTS	
		A		В		С		D		D1		E			
	in.	in.	тт	in.	тт	in.	тт	in.	тт	in.	тт	in.	тт	lbs.	kg
AS-M1	1	6¼	159	4	102	2 ³ / ₄	70	1⁄8	3	-	_	1/2	13	4.5	2.0
AS-T-M1	1	6¼	159	4	102	2 ³ /4	70	1⁄8	3	1/2	13	1⁄2	13	4.5	2.0
AS-M1	11⁄4	6¼	159	4	102	2 ³ / ₄	70	1⁄8	3	-	-	1/2	13	4.5	2.0
AS-T-M1	11⁄4	6¼	159	4	102	2 ³ /4	70	1⁄8	3	1/2	13	1/2	13	4.5	2.0
AS-M1	1 ½	8	203	5 5⁄16	135	35/8	92	1⁄8	3	1	25	1⁄2	13	7.4	3.4
AS-M1	2	8	203	5 ⁵ ⁄16	135	35/8	92	1⁄8	3	1	25	1/2	13	7.4	3.4
AS-M1	2 ½	10 ⁵ ⁄16	262	71⁄4	184	5	127	1⁄8	3	1	25	1/2	13	15.0	6.8
AS-M1	3	10 5⁄16	262	71⁄4	184	5	127	1⁄8	3	1	25	1⁄2	13	15.0	6.8







USA: T: (978) 689-6066 • F: (978) 975-8350 • Watts.com Canada: T: (905) 332-4090 • F: (905) 332-7068 • Watts.ca Latin America: T: (52) 81-1001-8600 • Watts.com