







3591BTRM Shower Trim **Specification Submittal**

Model Numbers	Options/Modifications
□ 3591BTRM Shower System Trim	☐ 15 GG 1.5 gpm (5.7 L/min) flow restrictor ☐ 175 1.75 gpm (6.6 L/min) flow restrictor
Valve Options: -261 Series Temptrol* Shower Valve used with TRM modifiers -161 Series Temptrol Shower valve requires TC modifier	□ Delete Chrome plastic escutcheon on valve with color graphic/indicators in place of standard brass escutcheon
Feature Highlights	□ L1 Less showerhead
reature nightights	□ L7 Less handle
 Dia Shower Trim. Requires Temptrol® Pressure-Balancing Shower Valve. Metal lever handle. 	☐ TC Test Cap Trim (includes TA-10 [™] & T-12A) used with 161 Series Temptrol Shower Valve
 7-mode HydroMersion[™] showerhead with Non- 	☐ BBZ Brushed Bronze finish
Positive Shutoff (NPSO). • Standard 2.0 gpm (7.6 L/min) flow restrictor.	☐ MB Matte Black finish
 Components are made from metal and nonmetal 	☐ STN Satin Nickel finish
construction, plated in standard Polished Chrome finish.	☐ 1L 1-Inch Spindle Extension
Compliance	Warranty

Location:

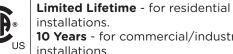
Compliance

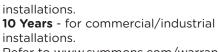
- ASME® A112.18.1/CSA® B125.1
- WaterSense® 1.5 gpm (5.7 L/min) 1.75 gpm (6.6 L/min) 2.0 gpm (7.6 L/min)
- Lever handle meets ADA requirements for operation











Refer to www.symmons.com/warranty for complete warranty information.



SKU Builder

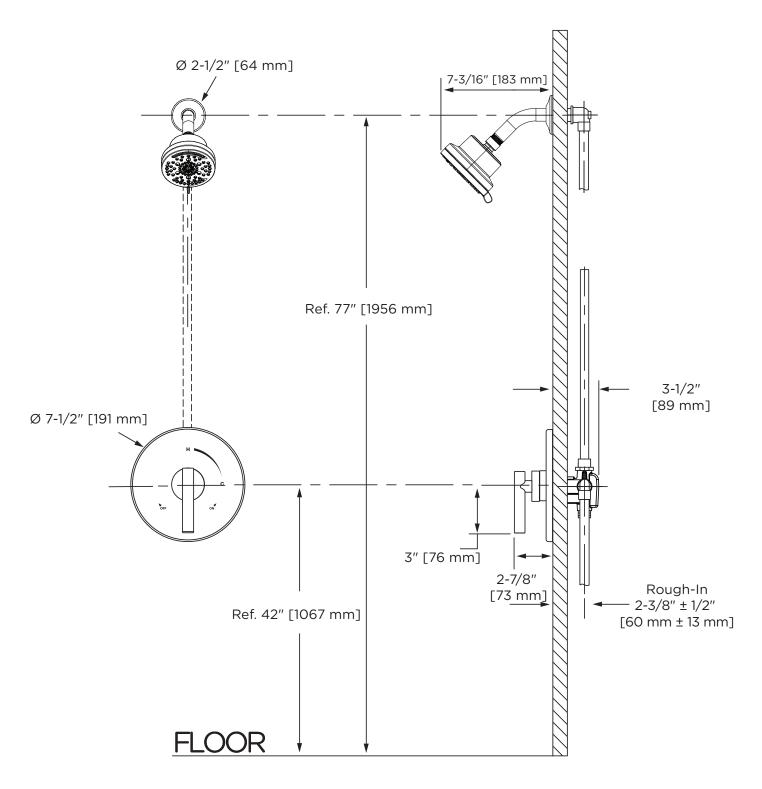
Series	Finish	Modifier	Flow Rate	TRM (required)	TC	1L	Final SKU
3591B	STN		15	TRM			3591BSTN15TRM
3591	MB	L1		TRM	TC	1L	3591MBL1TRMTC1L

Notes: No more than two modifiers (L1-L7) permitted when ordering. Modifiers will list in numerical order.

Architectural/Engineering Specification

includes Dia shower trim for Temptrol Pressure-Balancing Shower Valve. Symmons Dia Shower Trim Features metal lever handle, 7-mode HydroMersion™ showerhead with NPSO, and standard 2.0 gpm (7.6 L/min) flow restrictor. Components are metal and nonmetal construction, plated in standard Polished Chrome finish. 10-Year Commercial Warranty. ASME A112.18.1/CSA B125.1, WaterSense 1.5 gpm (5.7 L/min), 1.75 gpm (6.6 L/min), 2.0 gpm (7.6 L/ min) compliant. Lever handle meets ADA requirements for operation. Available options: 15 = 1.5 gpm (5.7 L/min) flow restrictor, 175 = 1.75 gpm (6.6 L/min) flow restrictor, Delete Suffix B = Chrome plastic escutcheon, L1 = Less showerhead, L7 = Less handle, TC = Test Cap Trim, BBZ = Brushed Bronze finish, MB = Matte Black finish, STN = Satin Nickel finish, and 1L = 1-Inch Spindle Extension.

Dimensions



Notes:

- 1) Valve body and piping not included and shown as reference only.
- 2) Plaster shield (p/n T-176) for drywall, plaster, or other type walls 1/2" or greater.
- 3) All dimensions measured from nominal rough-in.
- 4) Dimensions subject to change without notice.