



Pedestal/Vessel Sink Basin K-20703

### **Features**

- Round basin.
- Unique tall design creates a striking vessel installation on a low-profile vanity.
- Can be combined with the K-20702 Veil pedestal to create the K-20701 Veil pedestal sink.
- No faucet holes; requires wall- or counter-mount faucet.
- Overflow drain.
- Innovative Supramic technology provides superior strength and ultra-thin edge profiles.
- Includes color-matched overflow cap and color-matched brass drain cover.
- Drain extension included for ease of installation.
- Coordinates with other products in the Veil collection.

#### Materia

Fireclay with Supramic technology.

### Installation

Vessel or pedestal.

### **Required Products/Accessories**

For above-counter installation K-7114-A Pop-Up Drain K-7124-A Pop-Up Clicker Drain

K-7126 Standard pop-up drain, non-exposed, with lift rod

### **Recommended Products/Accessories**

K-9018 P-Trap K-20702 Pedestal Bathroom Sink

### **Included Components**

Additional Components: 1311408-\* Overflow Cover

1331521-\* Drain Cover Kit



## Codes/Standards

ASME A112.19.2/CSA B45.1

# KOHLER® One-Year Limited Warranty

See website for detailed warranty information.

### **Available Colors/Finishes**

Color tiles intended for reference only.

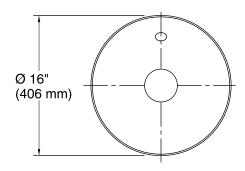
Color	Code	Description
	0	White
	96	Biscuit
	NY	Dune
	7	Black Black™

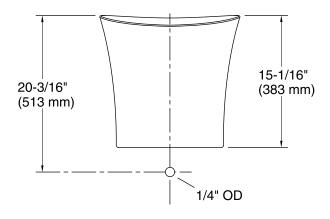


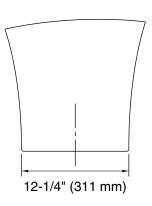




Pedestal/Vessel Sink Basin K-20703







## **Technical Information**

All product dimensions are nominal.

Installation: Vessel, Pedestal

Drain hole: 1-3/4" (44 mm)

#### **Notes**

Install this product according to the installation instructions.

IMPORTANT! This installation requires a wall-mounted faucet. In areas with subfreezing winter temperatures, plan to install this product to an interior wall to protect the water supply and drain lines from freezing.

