


Specification



U.3737L·U.3737LS

Four Hole Deck Mounted Tub Shower Set with Low Level Spout & Porcelain Lever Handles

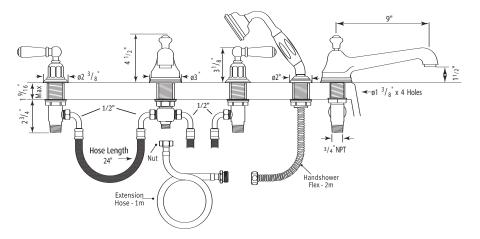
- 1/4 turn ceramic disc flow control Vernier insert for accurate handle alignment
- Unique handle construction with integral bearing ring •9" fixed spout reach
- Flexible connectors for easier installation 3/4" NPT connections with 3/4" valves
- 16-20 GPM 4 x 1 3/8" cutouts



Finishes

- Polished Chrome
- Polished Nickel
- Satin Nickel
- Inca Brass
- English Bronze

U.3737L/LS



Packed Weight:

4kg / 8 3/4lbs

Temp Range:

Min 1°C / 34°F Max 85°C / 185°F

Recommended working pressure:

Min 1 bar / 15psi Max 5 bar / 75 psi

Approvals:

Min



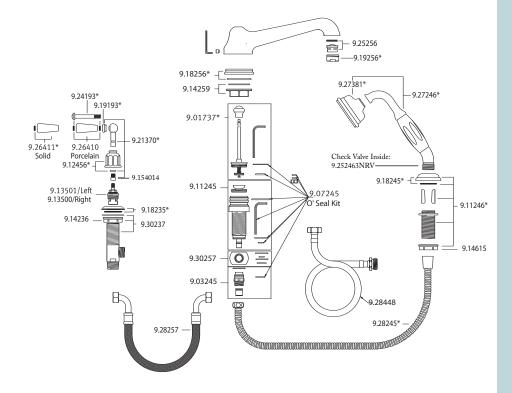
Specification




U.3737L·U.3737LS

Four Hole Deck Mounted Tub Shower Set with Low Level Spout & Porcelain Lever Handles

- 1/4 turn ceramic disc flow control Vernier insert for accurate handle alignment
- Unique handle construction with integral bearing ring ●9" fixed spout reach
- Flexible connectors for easier installation 3/4" NPT connections with 3/4" valves
- 16-20 GPM 4 x 1 3/8" cutouts





Parts Breakdown