

# Iron Plains® Capsule

Drop-In/Under-Mount Bathroom Sink K-20213

### **Features**

- Elongated oval basin.
- No faucet holes; requires wall- or counter-mount faucet.
- Overflow drain.

### Material

KOHLER® enameled cast iron.

### Installation

Drop-in or under-mount.

## **Included Components**

Additional Components: 1193643 Basin Clamps



ADA CSA B651

### Codes/Standards ASME A112.19.1/CSA B45.2 ADA ICC/ANSI A117.1

CSA B651

# Lifetime Limited Warranty for KOHLER® Cast Iron Components

See website for detailed warranty information.

### **Available Colors/Finishes**

Color tiles intended for reference only.

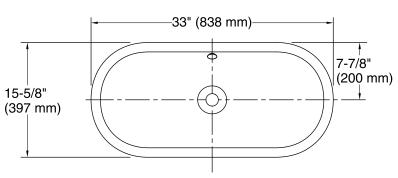
Color	Code	Description
	0	White
	FF	Sea Salt™
	96	Biscuit
	FD	Cane Sugar™
	NY	Dune
	G9	Sandbar
	K4	Cashmere
	FT	Basalt
	KA	Black 'n Tan
	7	Black Black™

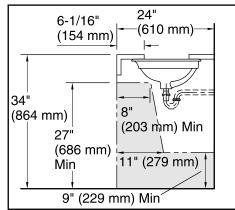




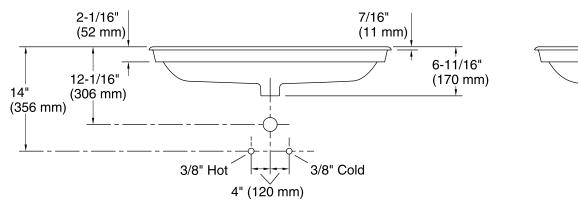
## Iron Plains® Capsule

Drop-In/Under-Mount Bathroom Sink K-20213





**Recommended ADA Installation** 



### **Technical Information**

All product dimensions are nominal.

Installation: Drop-in, Under-mount

Bowl area (Only): Length: 31-13/16" (808 mm)

Width: 14-7/16" (367 mm) Bowl depth: 4-11/16" (120 mm) Water depth: 3-1/4" (83 mm)

Drain hole: 1-3/4" (44 mm)

Template: 1319049-7, required, included

#### **Notes**

Install this product according to the installation instructions.

Countertop manufacturer or cutter must use the cut-out template provided with the product, or a current one provided by Kohler Co. (call 1-800-43-FOCUS). Kohler Co. is not responsible for cut-out errors when the incorrect cut-out template is used.

ADA, CSA B651 compliant when installed to the specific requirements of these regulations.

