
# Honeywell

# TG509, TG510, TG511, TG512 Versaguard™ Universal Thermostat Guards

#### **PRODUCT DATA**



## GENERAL

The Versaguard<sup>™</sup> Universal Thermostat Guards cover wall thermostats and protect against tampering, damage and unauthorized adjustment of thermostat settings.

### **FEATURES**

- Available in four sizes: mini, small, medium and large, to fit virtually all thermostats.
- > Used in both new and existing applications.
- Constructed of smoke-colored transparent polycarbonate, off-white opaque polycarbonate, opaque plastic, clear plastic or off-white painted steel.
- Opaque plastic guards match commercial interior decorating schemes.
- > Can be mounted on the wall or an exposed junction box.
- Smoke-colored transparent or off-white opaque polycarbonate ring base without wallplate, or opaque plastic wallplate and plastic ring base. All models include a guard cover, tumbler lock, two keys and a Honeywell logo insert.
- TG509F,G models permit thermostat calibration without ring base removal.
- Provision for Honeywell logo (included with all models) or OEM logo on guard cover.
- Ideal for office areas, lobbies, supermarkets, restaurants, clinics, hospitals, convenience stores, and similar applications.
- Tamper-resistant lock; key can be removed only when in the locked position.
- > Vertical or horizontal mount.
- Guard base vents allow airflow for optimum thermostat performance.

## CONTENTS

General	1
Features	1
Specifications	2
Ordering Information	2
Installation	6
Checkout	11



## **SPECIFICATIONS**

#### IMPORTANT

The specifications listed in this publication do not include normal manufacturing tolerances. Therefore, this unit may not exactly match the listed specifications. Also, this product is tested and calibrated under closely controlled conditions, and some minor differences in performance can be expected if those conditions are changed. For exact engineering specifications, contact your Honeywell representative.

#### TRADELINE® Models:

TRADELINE® models are selected and packaged for ease of stocking, ease of handling, and maximum replacement value.

#### TRADELINE® Models Available:

- TG509F Versaguard<sup>™</sup> Universal Thermostat Guard: transparent polycarbonate cover (smoke tint) ring base and allen wrench.
- TG509G Versaguard<sup>™</sup> Universal Thermostat Guard: opaque polycarbonate cover (off-white) ring base and allen wrench.

- TG510A, TG511A, TG512A Versaguard™ Universal Thermostat Guards: clear plastic cover, opaque plastic wallplate and clear plastic ring mounting base.
- TG510B, TG511B, TG512B Versaguard™ Universal Thermostat Guards: opaque plastic cover, opaque plastic wallplate and opaque plastic ring mounting base.

#### Standard Models:

TG510D, TG511D, TG512D Versaguard<sup>™</sup> Universal Thermostat Guards: painted steel cover (off-white), opaque plastic wallplate and opaque plastic ring mounting base.

#### Additional Features:

TRADELINE® and Standard Versaguard<sup>™</sup> Universal Thermostat Guards include Honeywell logo insert (fieldinstalled), mounting template, screws, anchors and tumbler lock with two keys.

See Tables 1 and 2 for thermostat guard applications.

#### Accessory:

191990A Replacement Keys (2); can also be used with TG500 and TG502 Thermostat Guards.

## **ORDERING INFORMATION**

When purchasing replacement and modernization products from your TRADELINE® wholesaler or your distributor, refer to the TRADELINE® Catalog or price sheets for complete ordering number, or specify:

- 1. Order number.
- 2. Transparent (smoke tint) or opaque (off-white) polycarbonate (TG509 models only), clear or opaque plastic, or painted steel cover (off-white).
- 3. Accessory.

If you have additional questions, need further information, or would like to comment on our products or services, please write or phone: 1. Your local Honeywell Home and Building Control Sales Office (check white pages of phone directory).

 Home and Building Control Customer Relations Honeywell, 1885 Douglas Drive North Minneapolis, Minnesota 55422-4386

In Canada—Honeywell Limited/Honeywell Limitee, 35 Dynamic Drive, Scarborough, Ontario M1V 4Z9. International Sales and Service Offices in all principal cities of the world. Manufacturing in Australia, Canada, Finland, France, Germany, Japan, Mexico, Netherlands, Spain, Taiwan, United Kingdom, U.S.A.

Table 1. TG509 Thermostat Guard Applications.

Thermostat	TG509 (Fig. 1)
HONEYWELL	
TP970	•
TP971	•
TP972	•
TP973	•
TP974	•
T7660	•
TP9600 Series	•
JOHNSON	
T4002	•
T4100	•
T4506	•
T4756	•
T5002	•
POWERS	
TH192	•
TH193	•
TH194	•
TT184	•
ROBERTSHAW	
Original	
T12	•
T13	•
T18	•
T19	•
T23	•
T27	•
T32	•
Т33	•
T34	•
T35	•
Uniline	
2211	•
2212	•
2214	•
2216	•
2218	•

#### Table 2. TG510, TG511, TG512 Thermostat Guard Applications.

Thermostat	TG510 (Fig. 2)	TG511 (Fig. 3)	TG512 (Fig. 4)								
HONEYWELL	[ (i ig. <u>2</u> )	(i ig. 5)	(								
T87/Q539	• a		● c								
	•		•								
T451		•									
T498		•									
T631		•									
T641		•									
T651		•									
T694		•									
T810											
T822		• b									
T834		• b									
T841		•									
T874/Q674		● a									
T4039		•									
T6051A		•									
T6052		•									
T7047		•									
T8034		•									
T42			•								
T92			•								
T921			•								
T7200			•								
T7300/Q7300			•								
T7400			•								
T8082/Q682			•								
T8085/Q682			•								
T8090/Q682			•								
T8195/Q682			•								
T8600			•								
T8601			•								
T8602			•								
T8603			•								
T8611			•								
T8621	İ		•								
T8624	1		•								
T8631			•								
TP970	•		-								
W884	-		•								
Y594		•									
		<b>_</b>									

Thermostat	TG510 (Fig. 2)	TG511 (Fig. 3)	TG512 (Fig. 4)
ITT GENERAL	(' '9' <del>'</del> )	[ (i ig. 5)	[ (• ·g. •)
T199			
T80		•	
T90		•	
T91		•	
T330 SERIES		•	
T340 SERIES			
ENERSTAT			
DSP100-DSP700			1
		•	
ET52			•
HC-7			•
HP-1			•
K3-WN			•
K4-W			•
MS-1N		ļ	•
HP-2			
ROBERTSHAW			
TX400	•		
500 SERIES		•	
300-610			•
300-620			•
300-630			•
300-642			•
WHITE RODGERS			
1C-30		•	
1C-31		•	
1C-70			
1D-30			
1D-35		•	
1D-36			
1E-30		•	
1E-31		•	
1E-35			
1E-36			
1E-56		•	
1F-30		•	1
1F-56		•	1
1F-57		•	
1F-58		•	
1F-60			
1F-62			•
1F-70			
IF-70			

## Table 2. TG510, TG511, TG512 Thermostat Guard Applications *(Continued)*.

Inermostat Guard Applications (Continued).									
	TG510	TG511	TG512						
Thermostat	(Fig. 2)	(Fig. 3)	(Fig. 4)						
WHITE RODGERS									
1F-72			•						
1F-75			•						
1F-76			•						
1F-90			•						
1F-91			•						
1F-92			•						
1F-93			•						
1F-94			•						
1F-95			•						
1F-97									
AMERICAN STABILIS									
R-90									
R-100									
R-105		•							
R-106									
HP-1									
HP-10			•						
HP15/20/22									
HP100									
HP150/200/220			•						
HP1000									
HP1500/2000/3000									
HP2001									
SIMPLESTAT									
COLUMBUS ELECTRIC		-							
RSH-420A		•							
RSV-420									
HPC SERIES									
SECO									
TA-2000									
TM-1000									
TM-1400		•							

## Table 2. TG510, TG511, TG512 Thermostat Guard Applications (Continued).

 <sup>a</sup> Use TG512 for thermostat wallplate with dealer logo.
<sup>b</sup> Turn TG511 90 degrees to fit thermostat wallplate with dealer logo.

<sup>c</sup> Fits T87F The Round® Thermostat with decorator wallplate.

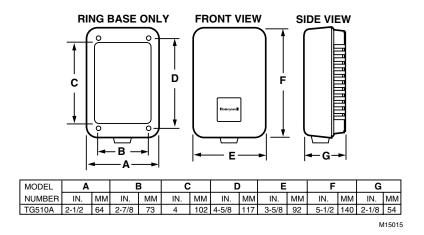
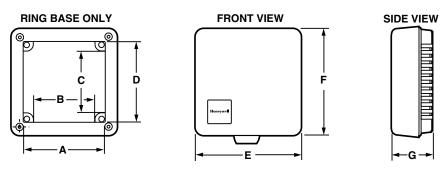


Fig. 1. TG509 overall dimensions.



MODEL	Α		E	3	C	;	D	)	E		F		G	
NUMBER	IN.	MM	IN.	MM	IN.	MM	IN.	MM	IN	MM	IN.	MM	IN.	MM
TG510A	4-7/16	113	3-1/2	89	3-1/2	89	4-7/16	113	5-7/8	149	5-7/8	149	2-1/2	64
TG510B	4-7/16	113	3-1/2	89	3-1/2	89	4-7/16	113	5-7/8	149	5-7/8	149	2-1/2	64
TG510D	4-7/16	113	3-1/2	89	3-1/2	89	4-7/16	113	5-11/16	144	5-11/16	144	2-7/16	62

M642C

Fig. 2. TG510 overall dimensions.

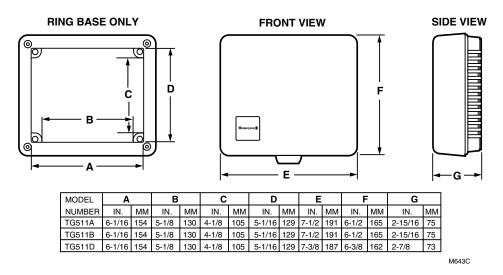


Fig. 3. TG511 overall dimensions.

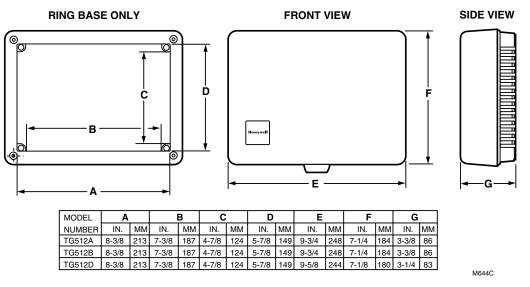


Fig. 4. TG512 overall dimensions.

## INSTALLATION

### When Installing this Product...

- 1. Read these instructions carefully. Failure to follow them could damage the product.
- 2. Check the dimensions given in the instructions and on the product to make sure the product is suitable for your application.

The Versaguard<sup>™</sup> Universal Thermostat Guards can be used in new or existing thermostat applications. In existing thermostat applications, the guard can be installed without removing the thermostat from the wall. In these applications, the thermostat guard is used without the solid wallplate (only ring base and cover are used). In new thermostat applications, the guard can be used with or without the solid wallplate. The wallplate is typically used to cover mounting marks from the old thermostat.

Refer to the following sections for specific mounting procedures for thermostat guard applications.

# Mount Thermostat Guard Without Wallplate (Fig. 5 and 6)

- Place the ring base over the thermostat (and wallplate, subbase or adaptor plate) on the wall.
- Align the ring base with the thermostat and level approximately.
- 3 Mark the four mounting holes.
  - NOTE: Do not use the four brass screws for mounting the TG509. The brass screws are intended for models with wallplates only.
- Mount the ring base on the wall using the four no. 6 sheet metal screws and four anchors provided as shown in Fig. 5 for the TG509 and Fig. 6 for the FG510, TG511 and TG512.

- Mount the guard cover by placing the hinged edge of the guard cover on the ring base and swinging it down (horizontal mounting) or to the side (vertical mounting) until the guard cover is in place against the ring base. See Fig. 7.
- O Lock the thermostat guard by turning the key (provided) counterclockwise. See Fig. 8. The key can be removed only in the locked position.
- Remove the paper backing and clear protective cover from the included monogram and place the monogram in the recessed area on the guard cover. See Fig. 9.
  - NOTE: The TG509F,G Thermostat Versaguards<sup>™</sup> are shipped with an allen wrench secured in the top notch of the ring base. When thermostat calibration is needed, remove the Versaguard cover and use the wrench to remove the top two allen screws in the thermostat cover. This allows servicing of the thermostat while the ring base is in place.

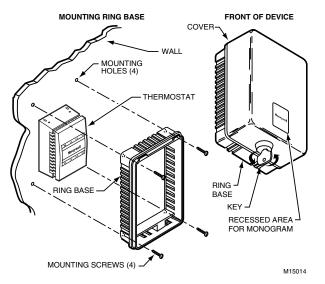


Fig. 5. Mount TG509 ring base only in existing thermostat applications. TG509 guard cover, lock, monogram area.