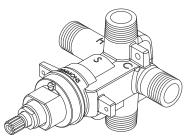
# SYMMONS® Temptrol®



## PRESSURE BALANCING TUB/SHOWER VALVE BODY SPECIFICATION SUBMITTAL

#### MODEL NUMBERS

#### □ 262BODY

Pressure Balancing tub/shower valve body **162BODY** 

Pressure Balancing tub/shower valve body with pressure testing cap

#### FEATURE HIGHLIGHTS

- Brass, bronze and stainless steel construction
- Pressure balancing mixing valve to maintain safe shower temperature
- Adjustable stop screw to control maximum hot water temperature to valve
- 4 port valve body in common plane
- Inlets: 1/2" IPS and 1/2" sweat
- Outlets: 1/2" IPS and 1/2" sweat
- Accommodates back to back installations
- Accommodates thin wall installations
- Stringer mounts included

#### **OPTIONS/MODIFICATIONS**

- -BR Mounting bracket
- -RV Reverse seat for back to back installations

### **INLET/OUTLET ADAPTERS**

- □ -CP CPVC fittings
- □ -P1 PEX crimp fittings
- **-P2** PEX expansion fittings

#### COMPLIANCE

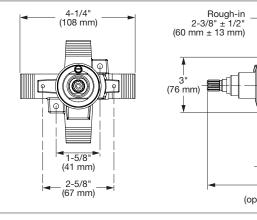
- ASME A112.18.1/CSA B125.1
- ASSE 1016
- Buy American Act Compliant

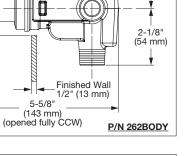
#### WARRANTY

**Limited Lifetime** - to the original end purchaser in consumer installations.

5 Years - for commercial installations.

Refer to www.symmons.com/warranty for complete warranty information.





1-5/8"

(41 mm)

