# LEGACY SERIES SHOWER STALL



#### 42-INCH MODEL

## SH-4234

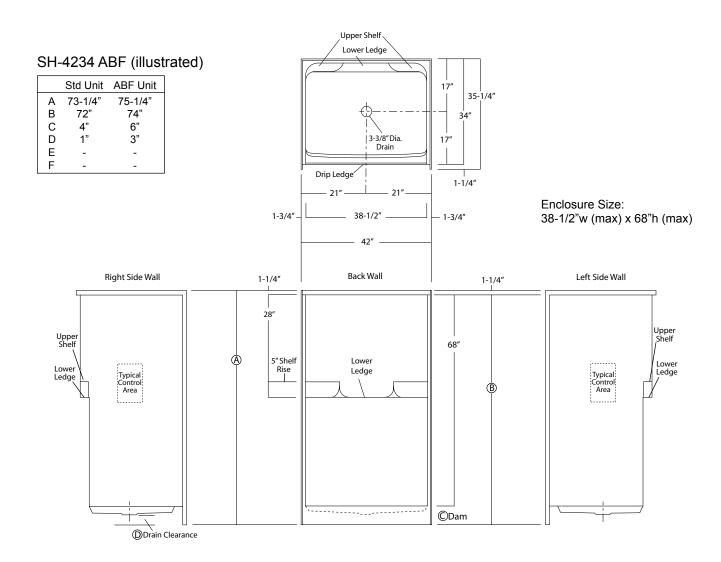
Rough-In Dimensions	42" wide x 35-1/4" deep x 73-1/4" high (w/ 4-inch dam)
Finished Dimensions	42" wide x 34" deep x 72" high (w/ 4-inch dam)
Unit Features  Home Innovation LAB CERTIFIED	<ul> <li>One - Piece Fiberglass Composite Construction</li> <li>Sanitary Grade Polyester Gelcoat Surface</li> <li>3-3/8" Dia. Center Drain (see reverse side for location)</li> <li>Elevated Back Wall Shelves</li> <li>Flat Wall Design To Accommodate Grab Bar &amp; Seat Applications</li> <li>Low Profile Dam (standard)</li> <li>Textured Floor Pattern</li> <li>Balsa Wood Core Floor Structure</li> </ul>
Special Notes	<ul> <li>Optional ABF Model (provides 3 Inches of drain clearance)</li> <li>Factory Applied Reinforcement Packages Available</li> <li>Factory Applied Bar Only and Bar &amp; Seat Packages Available</li> </ul>

### LEGACY SERIES SHOWER STALL

Order No.: SH-4234 (4" dam)

SH-4234 ABF (6" dam)

42" x 34", one-piece gelcoated fiberglass shower stall with a 4" low profile dam (1" drain clearance), dual upper shelves and lower accessory ledge, wall surround, and center drain.

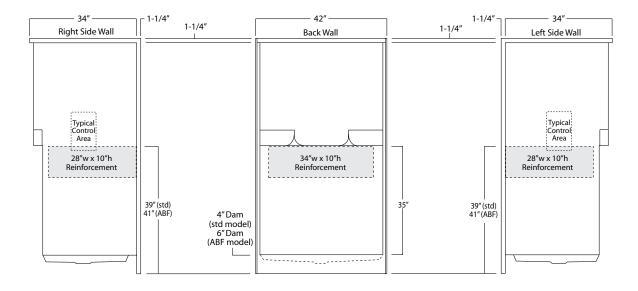




#### Package Order No.: FH (Fair Housing wall reinforcement)



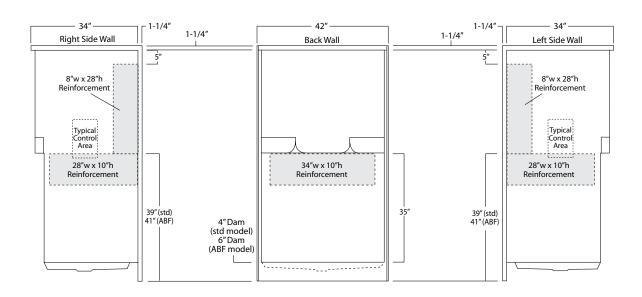
Package Includes: Factory applied, HUD-FHA compliant (Fair Housing), structurally reinforced wall areas (as shown) for independent field application of bars.



#### Package Order No.: FHV (Fair Housing wall reinforcement)



Package Includes: Factory applied, HUD-FHA compliant (Fair Housing), structurally reinforced wall areas (as shown) for independent field application of bars..



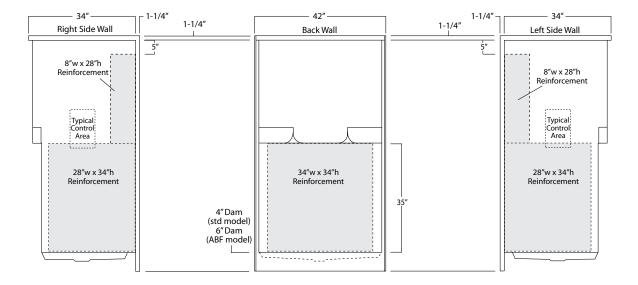


#### Package Order No.: 3SM (3-side, mid-level wall reinforcement)



Package Includes: Factory applied, 3-side, mid-level, structurally reinforced wall areas (as shown), exceeding 'Fair Housing' (HUD/FHA) requirements, for independent field application of bars.

NOTE: Factory installed component packages available with listed reinforcement.

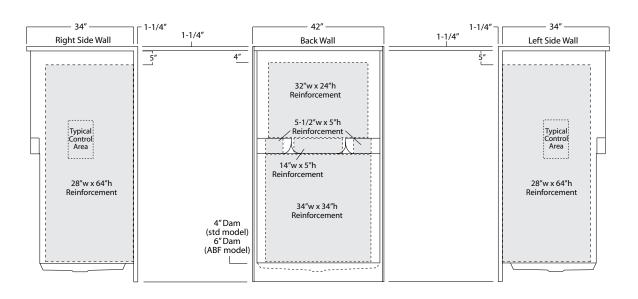


#### Package Order No.: 3SF (3-side, full-wall reinforcement)



Package Includes: Factory applied, 3-side, full-wrap, structurally reinforced wall areas (as shown), exceeding 'Fair Housing' (HUD/FHA) requirements, for independent field application of bars.

NOTE: Factory installed component packages available with listed reinforcement.





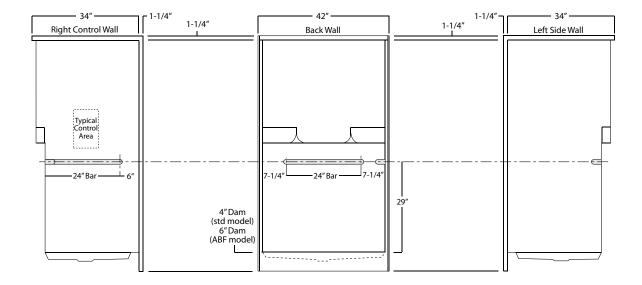
Package Order No.: BP1-(R or L) (2-bar only package)

Upgrade Package No.: BP1-(R or L) WHT (1-1/4" dia., white powder coat, 2-bar only package)



Package Includes: Factory installed, 1-1/2" dia. stainless steel, 2-bar package with basic reinforcement for components (as shown). NOTES: Positioning of factory installed components allow for the installation of a shower enclosure.

"R or L" designates RH or LH control wall.



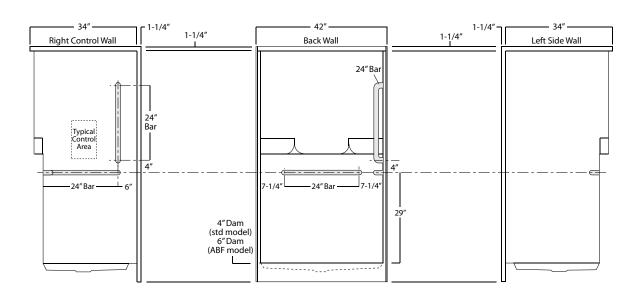
Package Order No.: BP2-(R or L) (3-bar only package)

Upgrade Package No.: BP2-(R or L) WHT (1-1/4" dia., white powder coat, 3-bar only package)

ActivLife solutions

Package Includes: Factory installed, 1-1/2" dia. stainless steel, 3-bar package with basic reinforcement for components (as shown). NOTES: Positioning of factory installed components allow for the installation of a shower enclosure.

"R or L" designates RH or LH control wall.



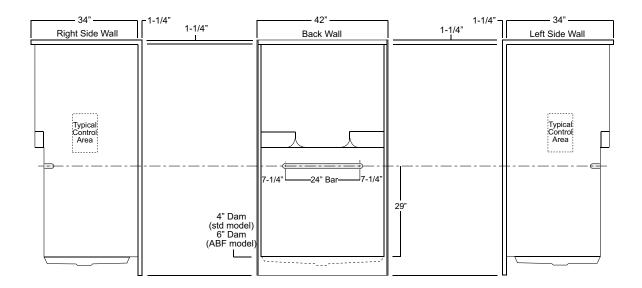


Package Order No.: BP5 (single-bar only package)

Upgrade Package No.: BP5 WHT (1-1/4" dia., white powder coat, single-bar only package)



Package Includes: Factory installed, 1-1/2" dia. stainless steel, single, back wall bar package (as shown).



Package Order No.: TL-(RS or LS) (2-bar & folding seat package)

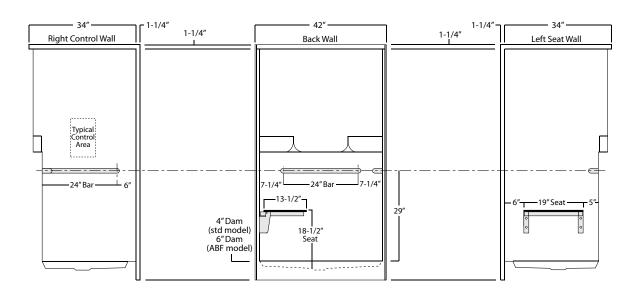
Upgrade Package No.: TL-(RS or LS) WHT (1-1/4" dia., white powder coat, 2-bar & folding seat package)

ActivLife solutions

Package Includes: Factory installed, 1-1/2" dia. stainless steel, 2-bar and folding seat package with basic reinforcement for components (as shown).

NOTES: Positioning of factory installed components allow for the installation of a shower enclosure.

"RS or LS" designates seat wall.





Package Order No.: TLV-(RS or LS) (3-bar & folding seat package)

Upgrade Package No.: TLV-(RS or LS) WHT (1-1/4" dia., white powder coat, 3-bar & folding seat package)



Package Includes: Factory installed, 1-1/2" dia. stainless steel, 3-bar and folding seat package with basic reinforcement for components (as shown).

NOTES: Positioning of factory installed components allow for the installation of a shower enclosure. "RS or LS" designates seat wall.

